DEPARTMENT OF SOLID STATE **PHYSICS**

F-5

Our research program is focused on the study of the structure and dynamics of disordered and partially ordered condensed matter at the atomic and molecular levels with a special emphasis on phase transitions. The purpose of these investigations is to discover the basic laws of physics governing the behaviour of these systems, which represent the link between perfectly ordered crystals, on the one hand, and amorphous matter, soft condensed matter and living systems, on the other. Such knowledge provides the key to our understanding of the macroscopic properties of these systems and is an important condition for the discovery and development of new multifunctional materials, nanomaterials and biomaterials for new applications. An important part of the research program is devoted to the development of new experimental methods and techniques in the field of magnetic resonance, magnetic resonance imaging, fluorescence microspectroscopy, scanning tunnelling, electronic and atomic force microscopy, as well as dielectric relaxation spectroscopy and dynamic specific-heat measurements.



Head:

Prof. Igor Muševič

The experimental techniques used are:

- One-(1D) and two-dimensional (2D) nuclear magnetic resonance (NMR) and relaxation, as well as quadrupole (NQR) resonance and relaxation,
- Multi-frequency NMR in superconducting magnets of 2 T, 6 T and 9 T, as well as the dispersion of the spin-lattice relaxation time T_1 via field cycling,
- Nuclear double resonance and quadrupole double resonance such as $^{17}\text{O-H}$ and $^{14}\text{N-H}$,
- Fast field cycling NMR relaxometry,
- Frequency-dependent electron paramagnetic resonance (EPR) and 1D and 2D pulsed EPR and relaxation,
- MR imaging and micro-imaging,
- Measurement of the electronic transport properties,
- Magnetic measurements,
- Fluorescence microscopy and microspectroscopy,
- Linear and non-linear dielectric spectroscopy in the range 10⁻² Hz to 10⁹ Hz,
- Electron microscopy and scanning tunnelling microscopy,
- Atomic force microscopy and force spectroscopy,
- Dynamic specific heat measurements.

The research program of the Department of Solid State Physics at the "Jožef Stefan" Institute is performed in close collaboration with the Department of Physics at the Faculty of Mathematics and Physics of the University of Ljubljana, Institute of Mathematics, Physics and Mechanics and the J. Stefan International Postgraduate School. In 2012, the research was performed within three research programs:

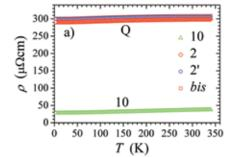
- Magnetic resonance and dielectric spectroscopy of smart new materials
- Physics of Soft Matter, Surfaces and Nanostructures
- Experimental Biophysics of Complex Systems

I. Research programme "Magnetic resonance and dielectric spectroscopy of smart new materials"

In 2012 the members of the program group published 55 original scientific papers in international peer-reviewed scientific journals. Several articles were published in high-impact journals (one article in Nature Photonics, one in Chemical Society Reviews and four articles in Phys. Rev. Letters. The investigations were focused on the following research fields.

Quasicrystals and complex metallic alloys

We have determined the anisotropic physical properties of decagonal quasicrystal d-Al-Co-Ni along three directions in the quasi-periodic plane and demonstrated the anisotropy of the transport coefficients (electrical resistivity, thermoelectric (Q) and along the 10-fold periodic direction (10).



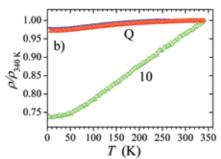


Figure 1: Anisotropic electrical resistivity of a decagonal quasicrystal d-Al-Co-Ni, measured



The group has investigated important open issues in the electronic properties of quasicrystals and complex metallic alloys, quantum magnetism in low-dimensional spin systems, critical properties of nanostructures, physical properties of materials with giant electrocaloric and thermoelastic effects, new metallic materials for hydrogen storage and developed novel pharmaceutical and biological substances. The group has also developed a novel spectroscopic method utilizing polarized X-rays on the nanometric scale.

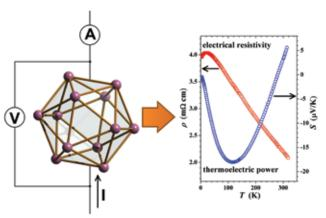


Figure 2: Characteristic temperature-dependent electrical resistivity and thermoelectric power of icosahedral quasicrystals, exhibiting a pseudogap in the electronic density of states at the Fermi energy.

power, Hall coefficient and thermal conductivity) and magnetic susceptibility between the quasi-periodic plane and the periodic 10-fold direction. In contrast, no anisotropy was found within the quasi-periodic plane (Figure 1.).

J. Dolinšek was invited by the Editors of the Chemical Society Reviews to write a review paper on the electrical and thermal transport properties of icosahedral and decagonal quasicrystals (Figure 2). This review paper summarized the current state of the art in the field of physical properties of icosahedral and decagonal quasicrystals, giving a survey of the experimental results and theoretical models. A large part of the paper is based on the results obtained in the author's laboratory at the J. Stefan Institute.

Quantum magnetism

By means of NMR spin-lattice relaxation time, we have studied the spin dynamics as a function of the magnetic field in two quasi-one-dimensional quantum antiferromagnets: the anisotropic spin-chain system $\rm NiCl_2$ 4SC(NH₂)₂ and the spin-ladder system ($\rm C_5H_{12}N)_2CuBr_4$. We confirmed that the spin excitations in both systems evolve from magnons to spinons when crossing the critical field, in accordance with theoretical predictions. In the vicinity of the critical field, we showed that spin excitations are neither magnons nor spinons, while the spin dynamics scales in accordance with quantum criticality. We showed that the behaviour in both systems is equivalent, thus demonstrating the universality of quantum-critical behaviour. The work was published in *Phys. Rev. Lett.*, see Figure 3.

Members of our department together with a group of international collaborators investigated the ground state of the geometrically frustrated system FeTe₂O₅Br, which is characterized by low-temperature multiferroicity. We have shown that the emergence of an incommensurate amplitude-modulated magnetic structure depends on the magnetic frustration that originates from the topology of this particular spin system. Surprisingly, the system is in fact characterized by magnetic chains, which are coupled by frustrated exchange interactions. The same group of authors investigated

the stability of the incommensurate magnetic ordering at the lowest experimentally accessible temperatures using neutron diffraction measurements at 53 mK. Muon spin relaxation measurements have revealed that in spite of long-range ordering the spin dynamics does not freeze even in the limit of $T \rightarrow 0$ (Figure 4). The amplitude-modulated magnetic structures serve as a model system for the coexistence of long-range order and persistent spin dynamics.

A layered Kagome-like $Cu_3Bi(SeO_3)_2O_2Br$ compound was studied using neutron diffraction, bulk magnetization and magnetic susceptibility measurements. At $T_N = 27.4$ K a transition into the long-range antiferromagnetic

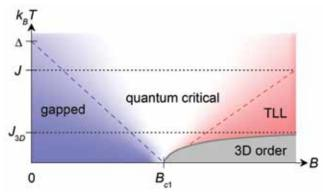


Figure 3: Characteristic phase diagram of a one-dimensional quantum antiferromagnet around the critical field Bc1 contains three phases with different spin excitations: with magnons (gapped), with spinons (TLL) and intermediate quantum critical region.

ordered phase occurred. The magnetic structure is composed of alternating ferrimagnetic ab layers, with the Cu^{2+} (S=1/2) magnetic moments slightly canted away from the c axis. This magnetic structure was ascribed to the competition between ferro- and antiferro-magnetic interactions within the ab layers and additional weak antiferromagnetic interlayer interactions. When the magnetic field perpendicular to the layers exceeds B_c = 0.8 T, a metamagnetic transition occurs, where every second layer flips (Figure 5). In combination with other techniques we were able to estimate the strength of individual Cu-...-Cu exchange interactions.

Spectroscopy with polarized X-rays at the nanoscale

Near-edge X-ray absorption spectroscopy (NEXAFS) is an essential analytical tool in material science. Combining NEXAFS with scanning transmission X-ray microscopy (STXM) adds spatial resolution and the possibility to study individual nanostructures. In an article published in *Nature Photonics*, we described a full-field transmission X-ray microscope (TXM) that generates high-resolution, large-area NEXAFS data with a col-

lection rate two orders of magnitude faster than is possible with STXM (Figure 6). We present image stacks and polarization-dependent NEXAFS spectra from individual anisotropic sodium and protonated titanate nanoribbons ((Na,H)TiNRs, HTiNRs)). The combined NEXAFS-TXM technique has the advantage that one image stack visualizes

a large number of nanostructures and therefore already contains statistical information. This new high-resolution NEXAFS-TXM technique opens the way to advanced nanoscale science studies.

Study of the critical properties of nanostructured materials and materials with large electrocaloric and thermomechanical effects

We showed that the refrigerant capacity of PLZT ceramics and ferroelectric polymer films exceed several times all previously known materials, including the magnetocaloric materials. By using high-resolution calorimetry we proved the existence of the phase transition line between the glassy and ferroelectric phase of relaxor ferroelectrics (Figure 7) and explained the anisotropy of criticality in these systems. We described the way to control the temperature profile of the thermomechanical response in liquid-crystal elastomers via different physical parameters such as mechanical fields and the state of the order during the crosslinking procedure. We showed that highly confined liquid crystals exhibit a crossover in the dimensionality of the problem.

Relaxor polymers and ceramic materials

In collaboration with researchers from the Pennsylvania State University, USA, the electrically-induced behaviour was compared in a non-stretched and uniaxially stretched P(VDF-TrFE-CFE) terpolymer - a member of the relaxor polymer family that exhibits fast response speeds, giant electrostriction, high electric energy density, and a large electrocaloric effect. Substantial differences in the dielectric response, polarization, electrocaloric response, and induced electrostrictive strain of the non-stretched and stretched terpolymer were detected and explained. The results suggest that the electrically-induced properties of relaxor polymer films can be tailored by controlling the preparation conditions. In collaboration with researchers from Nanjing University, China, we have reported on the structural, thermal, and dielectric properties of relaxor P(VDF)-based terpolymer/copolymer blends on aluminum foil, i.e., the first relaxor polymer blends

developed on a metal surface. The detected response has been explained by calculations that take into account the fact that two similar dynamic processes (relaxor dynamics in the crystalline regions and a glassy transition in the amorphous matrix) superimpose in the same temperature range (Figure 8).

The dielectric response of core-shell structured ceramic materials (composed of semiconducting grains separated by insulating grain boundaries) has been modelled in terms of an equivalent electric circuit with elements that describe distinctive contributions of grains and grain boundaries. By taking into account a proper temperature dependence of the individual elements of the circuit, the temperature- and frequency-dependent dispersive dielectric behaviour, typically observed in these materials, has been obtained. The modelling results have been applied to the experimentally detected dielectric response of CaCu₃Ti₄O₁₂, thin films that exhibit, for a ceramic thin film, extremely high values of the dielectric constant. In addition, the influence of parasitic inductance and the resistance of the experimental setup on the measured dielectric response was calculated. A novel experimental setup has been installed in 2012 that enables a simultaneous detection of the electrical (four-point electrical conductivity) and thermoelectrical (thermoelectric voltage, the Seebeck coefficient) properties from room temperature up to 1000°C.

Hydrogen-storage metallic alloys

The crystal structure, bonding and magnetic changes upon hydrogenation of TiFe_{1.x}Ni_x alloys Figure 5: Magnetic structure in Cu₃Bi(SeO₃)₂O₂Br with different hydrogen and Ni contents were investigated (Figure 9). In crystalline samples, a system (a) in the absence of external magnetic reversible second-order phase transition from the α -phase (with soluble hydrogen) through a field and (b) in field of 1 Tesla applied along the mixture of α - and β -phase into a pure β -phase was found. In amorphous samples, no transition $\frac{c}{t}$ axis. The different colours of the arrows denote the arrows deno was found. The saturation magnetization of the samples increases with hydrogenation and further increases upon hydrogen desorption. The increase of the Ni/Fe ratio in the TiFe, Ni is found to result in an increase of hydride cohesive energies and in the systematic shifting of the Fermi energy to lower values,

in both pure intermetallics and appropriate hydrides. The hydrogen desorption temperature rises but the maximum amount of hydrogen absorbed under the same conditions decreases. Among the studied materials, TiFe_{0.8}Ni_{0.7} was found to be the most promising composition for hydrogen storage.

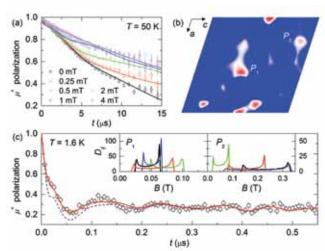
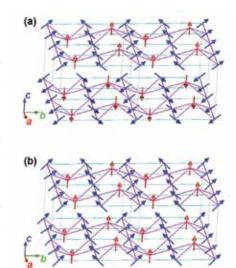


Figure 4: Decay of muon polarization in FeTe, O, Br due to (a) nuclear and (c) electronic magnetic fields. The latter are characterized by their broad distributions (in the inset), which originate from an amplitudemodulated magnetic ground state. (b) Calculated electrostatic potential within the crystallographic unit cell.



the magnetic moments at two crystallographically inequivalent Cu sites.



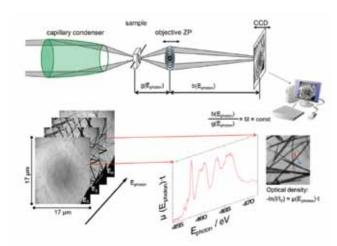


Figure 6: Workflow for NEXAFS-TXM measurements. a) X-ray optical set-up of the TXM for NEXAFS studies. Monochromatized radiation from the undulator is focused by a reflective capillary condenser into the object field. A zone plate objective forms a magnified image. By choosing regions of interest (ROIs), the optical density can be calculated for each ROI using the sample-free region in its vicinity. As many nanostructures are within the field of view, one photon energy stack contains statistical information. b) Stack of (Na,H)TiNR images recorded at different energies. The NEXAFS spectrum is recorded on a ROI. c) Scheme showing a ROI for recoding the transmitted photon flux (1) and incident photon flux (1).

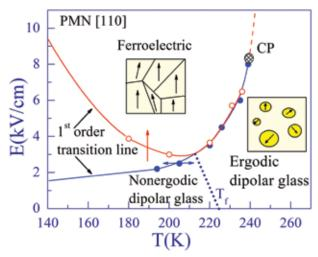


Figure 7: Electric-field-temperature phase diagram of the PMN [110] relaxor ferroelectric.

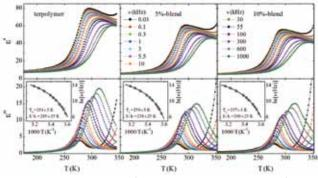


Figure 8: Dielectric response of the P(VDF-TrFE-CFE) terpolymer film and its blends with P(VDF-CTFE) copolymer on aluminium foil - the first relaxor polymer blends, developed on a metal surface.

Mechanochemical synthesis, elastomers and liquid crystals

Using quadrupole-perturbed nuclear magnetic resonance of ²³Na, we monitored the chemical processes governing the mechanochemical synthesis of NaNbO₃. The results reveal the existence of a transitional amorphous carbonato complex with an atypical Nb-O bond. We successfully detected ¹⁴N quadrupole-perturbed nuclear magnetic resonance in photoisomerizable nematogen 7AB, in spite of extremely short spin-lattice relaxation times, typically about 10 us, which combined with a large quadrupole coupling constant normally inhibit the detection of resonance. In the specific case of 7AB, a relatively small and well-resolved 14N quadrupole doublet can nevertheless be detected, since the N=N bond exhibits reorientations about the long molecular axis at the angle close to the magic angle. Taking into account the differences in the temperature dependence of ²H and ¹⁴N doublet splittings, we also determined the temperature dependence of the molecular biaxiality. The temperature-concentration (T-f) phase diagram of the binary confined liquid crystal 7AB was also determined (Figure 10). The non-equilibrium concentration of cis-isomers, f, was controlled by illumination with UV light. The establishment of the equilibrium state with all trans-isomers was monitored in-situ via the quadrupole-perturbed nuclear magnetic resonance of ²H. Isotropic-nematic phase coexistence regions were determined by analysing the time-dependences of the spectra. This work was published in Physical Review Letters.

Ferroelectrics, hydrogen-bonded systems, pharmaceutical and biological substances

We investigated organic ferroelectrics, hydrogen bonds, pharmaceutical and biological substances, cocrystals and crystal polymorphs. Phase transitions in a metal-organic perovskite with an azetidinium cation, which exhibits giant polarizability, were investigated using differential scanning calorimetry (DSC) and $^1\mathrm{H}$ nuclear magnetic resonance (NMR) measurements. The DSC results indicated successive phase transitions at 254 and 299 K. The temperature dependence of the spin-lattice relaxation time T_1 determined by NMR indicated that the activation energy for cation ring-puckering motion was 25 kJ mol 1 in phase I (T > 299 K).

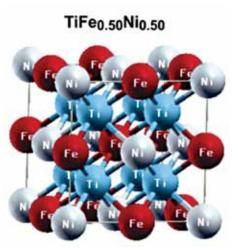
The ¹⁷O NQR frequencies have been measured in ciscyclobutane-1,2-dicarboxylic acid and the quadrupole coupling tensors have been determined at various temperatures. The temperature dependence of the ¹⁷O quadrupole coupling tensors at the ¹⁷O···H-O oxygen positions was analysed in the model of proton exchange and the energy differences of the two proton configurations obtained by this analysis agree with the values obtained from the O-H distances. The model shows that the population of an oxygen lone pair orbital is at this oxygen position reduced from 2 to approximately 1.3.

The stability of the antihypertensive drug nifedipine (NIF) has been studied in the solid state by ¹H-¹⁴N NMR-NQR double resonance (NQDR) and theoretically by the Density Functional Theory (DFT). The photoconversion of NIF to NO-NIF in the solid was found to be accompanied with the electron density redistribution at nitrogen sites (-NH- to -N= and -NO₂ to -NO) and proved to be successfully detected with the identification of photoproducts by ¹H-¹⁴N NQDR and DFT methods. A potential anti-leukemic and anti-cancer agent, 2-thiocytosine (2-TC), has been studied experimentally in the solid state by ¹H-¹⁴N NMR-NQR double resonance (NQDR) and theoretically by the quantum theory of atoms in molecules (QTAIM)/density functional theory (DFT). Eighteen resonance frequencies on ¹⁴N were detected at 180 K and assigned to particular nitrogen sites (-NH₂, -N=, and -NH-) in 2-thiocytosine. This study demonstrates the advantages of combining NQDR and DFT to extract detailed information on the H-bonding properties of crystals with

complex H-bonding networks. Solid-state properties were found to have a profound impact on the stabilities and reactivities of both compounds.

Nuclear quadrupole resonance (NQR) was used as a method for the characterization of cocrystals and crystal polymorphs. ¹⁴N NQR spectra of several cocrystals of carbamazepine have been measured together with the 14N NQR spectra of cocrystal formers. The results show that the ¹⁴N NQR spectrum of a cocrystal and the ¹⁴N NQR spectra of cocrystal formers differ well outside the experimental resolution. It is further described how the NQDR techniques, that have been used to measure the ¹⁴N NOR frequencies, can be used to check the homogeneity of a polycrystalline sample and to monitor the stability of a metastable crystal polymorph.

Nitrogen atoms are present in a number of solid explosives and illicit substances. The nuclear quadrupole resonance (NQR) spectra and spin-lattice relaxation of the nitrogen atomic nucleus ¹⁴N can be used to characterize these compounds and to distinguish between possible crystal polymorphs. After the characteristic ¹⁴N NOR frequencies and spin-lattice relaxation rates in a compound are determined, NQR can be used to detect these compounds and, in the case of crystal polymorphs, also to determine the method of preparation. The 14N NQR frequencies and spin-lattice relaxation rates are measured either by pulse NQR or by nuclear quadrupole double resonance Figure 9: $TiFe_{0.5}Ni_{0.5}$ supercell (NQDR) based on magnetic field cycling.



II. Research programme "Physics of Soft Matter, Surfaces and Nanostructures"

The investigations of the research program "Physics of Soft Matter, Surfaces and Nanostructures" are focused on novel complex soft matter systems and surfaces with specific functional properties. We investigated in particular liquid-crystalline elastomers and dendrimers as novel multifunctional materials, nematic colloids, molecular motors,

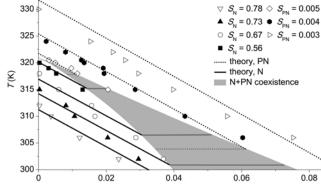
soft-matter photonic crystals and novel synthetic or self-assembled micro- and nano-structures. The aim of the program is to understand the structural and dynamical properties of these systems, their interactions, their function at the molecular level, and self-assembly mechanisms in soft matter. The underlying idea is that it is possible to understand complex mechanisms, such as self-assembly, on a macroscopic level, using a simplified physical picture and models. In order to provide a comprehensive approach to the problem, the program combines both experimental and theoretical investigations, supported by modelling and simulations. Special emphasis is given to the possible electro-optic and medical applications.

We have investigated the topology of chiral nematic braids, the optical imprinting of topological defects, the self-assembly of nematic colloids and have found optimal shapes of microswimmers, mimicking simple micro-organisms in Nature. We have demonstrated the excellent tribological properties of MoS, nanoparticles and have demonstrated the first FET transistor based on 2D crystal WS_a.

Modelling of the laser imprinting of defects in nematics

We showed that using Laguerre-Gaussian optical beams, complex structures of typically even higher complexity can be induced in nematics. The role of the absorption - in the bulk or at the surfaces - is addressed, demonstrating complex local heating of the nematic material within the optical beams. Finally, the structures imprinted by

complex optical beams can be good candidates for various further-tuned structures affected by confinement, complex surface anchoring profiles, chirality of nematic, and incorporation into nematic colloids. The work was published in Soft Matter.



Rewiring of nematic braids in chiral nematic colloids

We studied chiral colloidal dimers on the theoretical and experimental level. The influence of the chirality on the tangles in the formalism of tetrahedral rotations is of vital importance if the formalism is to be used to predict the possible structures. Systems with sufficiently complex boundary conditions can assume a large number of metastable configurations. Accurate prediction and the guided simulation of complex structures can accompany the experimental results for chiral defect systems induced optically, by colloidal inclusions, or by confinement. The work was published in Soft Matter. Figure 10: Isonematic lines of photo-isomerized 7AB.

Modelling of cholesteric droplets

We addressed systems of cholesteric liquid-crystal droplets, where the relation between the confinement via the spherical surface of the droplet and the chiral twisting of the liquid crystalline orientational order is specifically expressed. Multiple anisotropic optical profiles are demonstrated, emerging as a result of geometrical confinement.

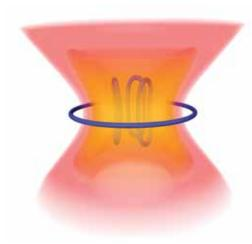


Figure 11. Schematic presentation of complex laser induced defects in a nematic

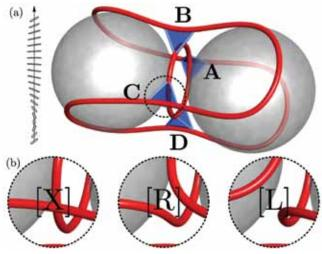


Figure 12. Colloidal dimer in a chiral nematic: Disclination lines and four tetrahedral sites where the rewiring of disclinations is possible in a 180-degree twist cell is shown. For the C site all three configurations of disclinations are shown.

Also, the authors show that changing the intrinsic twisting of the molecular optical axes induces remarkable changes in the droplet structure, modifying the optical and photonic properties of the droplets. The demonstrated approach could be used as a possible mechanism to envisage soft-matter optic and photonic elements in all-photonics circuits. The work was published in *Soft Matter*.

Shape-tuning the colloidal assemblies in nematics

Using numerical modelling, we demonstrate two-dimensional self-assembly of triangular, square, and pentagonal submicrometer-sized platelets in thin layers of nematic liquid crystals. Platelets are decorated with disclinations leading to effective elastic dipoles or quadrupoles. Colloidal assemblies of chains of such elastic dipoles into periodic lattices are formed via diverse rotational and translational shifts to minimize the distortions in the surrounding nematic medium. The work was published in *Soft Matter*.

Elastic anisotropy driven nematic shell restructuring

Confining a nematic liquid crystal to spherical shells with planar degenerate surfaces gives rise to various defect configurations with the total topological charge +2. In eccentric

shells all four disclinations with winding number -1/2 are positioned in the thinner region to minimize their length. By chemically functionalizing these defects one could fabricate colloids with tunable valence. The elastic constant anisotropy, which is experimentally controlled by varying the temperature, leads to a gradual change of defect positions in a notably asymmetric way. On the other hand, when the eccentricity of the shells is changed, the defects increase their separation in a roughly symmetrical way. Controlling the directional-binding capabilities of shells provides a possible route towards the controlled self-assembly of colloids for optical and photonic applications. The research was performed in collaboration with the group in Montpellier.

Dimensional crossover in nano-confined liquid crystals

On decreasing a characteristic confinement length of confined thermotropic liquid crystals (LCs) the role of wetting-surface interactions is gaining in importance due to increasing surface-to-volume ratio. In particular, if noncritical surface interaction exhibits a linear dependence on the order parameter it can erase the phase transition at a critical confinement length. We were the first to demonstrate, theoretically and experimentally, that a different scenario might appear in nanoconfined LCs in the case of relatively weak wetting interactions. Namely, with a decreasing confinement scale the

effective dimensionality of the system is reduced and consequently, the $1^{\rm st}$ -order phase transition into an orientationally ordered phase is, due to symmetry reasons, replaced by the $2^{\rm nd}$ -order phase transition. We realized experimentally weak wetting conditions by exploiting memory effects and using relatively flexible LC molecules (12CB). The results were published in *Soft Matter*.

Soft Matter

Figure 13. Soft Matter cover page: Modeling of radial defects in cholesteric droplets

Theoretical investigations of artificial swimmers.

We investigated the energetic efficiency of low Reynolds number swimmers driven by self-propulsion along their surface. An example of such swimmers are ciliated protozoa, but also artificial chemiphoretic swimmers. It turns out that the cost of propulsion is proportional to the square of the fluid velocity above the surface, integrated over the surface of the swimmer. We thus determined the swimmer shapes and their velocity distribution in a way that they achieve a given swimming velocity with minimum dissipation while keeping the volume constant. The result is surprising as the optimal shape can, depending on the allowed curvature, contain protrusions along the symmetry axis (Fig. 16 a). The calculated optimal swimmer shapes also show a high degree of similarity with various microorganisms found in nature (Fig. 16 b). The work was published by A. Vilfan in *Phys. Rev. Lett*.

Vapour-trace detection of explosives using chemically functionalized COMB microsensors.

In collaboration with the Faculty of Electric Engineering and the Faculty of Chemistry and Chemical Technology of the University of Ljubljana we have developed and tested a miniature system for the detection of very small concentrations of vapours of various explosives in the atmosphere. The system is based on a very

sensitive microcircuit that uses planar COMB capacitors produced in CMOS technology. The vapour traces of explosives, which are always present in the vicinity of explosive devices, are selectively adsorbed on the electrodes of micro-capacitors that have been previously chemically functionalized with receptor molecules. This change in the capacity of the chemically functionalize capacitor is detected with the sensitivity in the range of an attofarad. We have succeeded in detecting 2 molecules of TNT in 10⁺¹² molecules of the carrier gas N₂ (Figure 17).

Friction reduction via single MoS₂ "mama"-tubes and single MoS₂ fullerene-like particles

For the first time the coefficients of friction between a silicon AFM tip and a single MoS₂ nanotube or a single MoS₂ nano-onion were found to be much below the values obtained for a flat MoS₂ single crystal or graphite. We revealed a non-trivial dependency of the coefficient of friction on the interaction strength between the nanotube and the underlying substrate that is explained with the dissipation of energy and shear deformation. The MoS, nanotubes with a high interaction strength revealed up to four times larger coefficient of friction 0.08 than weakly supported tubes. The results explain the phenomena of the higher friction found for intra-crystalline slip than for inter-crystalline slip. This phenomenon, which is in contradiction with commonly accepted models, was published a quarter of century ago and remained without confirmation until now. We also evidenced that a rolling mechanism of MoS₂ fullerene-like nano-onions is indeed possible at low loads in accordance with recent predictions. The work was published Nanoscale Research Letters.

The addition of the MoS, nanotubes to the synthetic Polyalphaolefin (PAO) oil significantly improved the friction and wear behaviour in the boundary-lubrication conditions between AISI 52100/DIN 100Cr6 steel counterparts. The coefficient of friction was decreased by more than 2 times, while the wear was reduced by as much as 5-9 times. The use of nanotubes almost completely eliminated any abrasion or deformation of the surfaces in the studied time span. The investigation showed that the formation of a MoS₂- nanotubes-based tribofilm in the contact area was of key importance for the reduction of friction and wear.

MoS₂ nanotubes mediated polymer melt-processing for novel nanocomposites materials

The MoS₂ nanotubes were introduced into an isotactic polypropylene (iPP) polymer matrix to generate novel nanocomposite materials through an advantageous melt-processing route. The incorporation of INT-MoS₂ generated notable performance enhancements through reinforcement effects, highly efficient nucleation activity, and excellent lubricating ability in comparison with other nanoparticle fillers. The thermal stability of nanocomposites filled with 1 wt.% of INT-MoS, was almost 60°C higher than that of neat iPP, the coefficient of friction decreased by 15% and wear by more than 50%.

Chemically synthetized field-effect transistor (FET)

We report the realization of FETs made with a chemically synthesized, layered 2D semiconductor crystal of WS₂. The 2D Schottky-barrier FETs demonstrated ambipolar behaviour and a high $(\sim 10^5 \text{x})$ on/off ratio at room *microorganisms*. temperature with current saturation. The behaviour was attributed to the

rubbing direction

Figure 14. Colloidal platelets in the nematic layer: Two-dimensional clusters of pentagons (a,b) and (c) a stable two-dimensional pentagonal tiling formed after free-energy minimization. Inset shows the binding potential of the tiling as a function of the lattice constants X and Y.

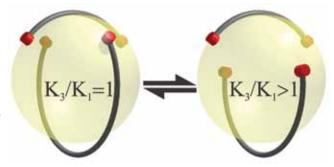


Figure 15. Effect of elastic constant anisotropy on the position of defects in a nematic shell where spherical surfaces are not concentric.

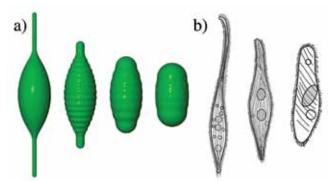


Figure 16: (a) The calculated optimal swimmer shapes for different values of maximum surface curvature. (b) Shapes of three ciliated

presence of an energy bandgap in the 2D crystal material. The FETs show clear photoresponse to visible light. The promising electronic and optical characteristics of the devices combined with the layered 2D crystal flexibility make WS₂ attractive for future electronic and optical devices. This work was published in Applied Physics Letters.



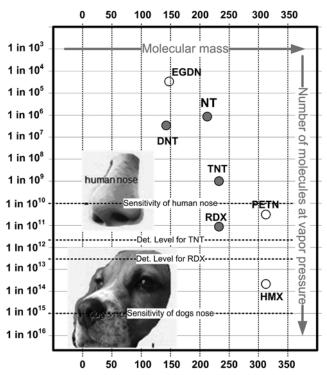


Figure 17. The diagram shows the vapour pressure of different explosives as a function of their molecular weight. The detection levels of different noses are presented as well, together with the detection level presently achieved with COMB microcapacitors. This work was published in IEEE Sensors Journal.

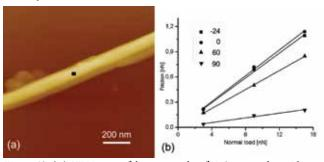


Figure 18. (a) AFM image of the topography of MoS₂ nanotubes with a diameter of 170 nm. The scanning force was 3 nN, the scanning region is indicated with the square. (b) Friction force for different directions of scanning along the nanotube.




Figure 19. Optical micrographs of wear traces left on a steel disc after 100 m of sliding of a steel ball. The ball was lubricated with (a) pure PAO base oil, whereas in (b), 5 wt.% of MoS₂ nanotubes have been added to the lubricating oil.

Ultra-cold atoms

A dedicated laboratory for sensitive experiments with ultra-cold atoms is being set up with the first equipment already installed. The home-built apparatus for studying strongly correlated systems with Cs atoms is under construction. A good cooperation with a recognized cold-atoms group from Austria was established with a recently published joint paper in *Physical Review A*.

III. Research programme "Experimental Biophysics of Complex Systems"

Within the program "Experimental Biophysics of Complex Systems" we explore processes and structures of various complex systems (from model systems to the structures in living cells, tissues and even small animals) including the effects of various bioactive molecules like toxins, drugs, etc., as well as of various materials like nanomaterials and medical materials on these systems. Our research is focused on the investigation of the structural properties of different membrane structures such as membrane domains, membrane proteins and glycosaccharide matrix as well as their interactions with various materials that enter into their native environment. Novel spectroscopic and micro-spectroscopic techniques contribute to the understanding of the organization of these supramolecular systems, complex cell and tissue responses as well as opening up new possibilities to design new medical materials, like scaffolds for tissue regeneration as one of the most relevant problems in the current aging population of developed countries. In addition, we focus on medical method optimization, like tumour treatment methods, magnetic resonance imaging and the mathematical modelling of thrombolysis, magnetic resonance microscopy in forestry, wood science and food processing as well as to restricted diffusion research.

One of the hottest topics in biophysics is the study of the interactions between novel materials and cells, especially from the bioactivity and bio-compatibility points of view, which we explore by applying novel micro-spectroscopies. We upgraded our system for fluorescence microspectroscopy, which enables us to acquire fluorescence spectra from small volume elements of the sample and thus to detect physical changes in the local molecular environment of fluorescent probes, with new acquisition and analysis routines. By changing imaging sequence, introducing a spectral model, and implementing efficient computer simulations, we improved the spectral resolution and bleaching correction reliability. These advances - combined with custom designed environmentally sensitive probes enabled us to observe phase transitions of single liposomes (Figure 23), to detect membrane microdomains, i.e., molecular motional patterns, and to determine the local pH in different parts of the cell. With the new system we can now use photobleaching of the probes to obtain new molecular information, which we showed when studying the influence of the B₂ vitamin on cell-membrane resistance to external amphiphilic molecules. As a part of our cell-nanomaterial interaction research, we were investigating the rates and mechanisms of cells' uptake of titanate nanoparticles. The system for micromanipulation was used for research on the dynamics and strength of cell attachment to macrostructured biomedical materials which are used as models for potential artificial tissue scaffolds.

In the area of the **design and synthesis of probes** (nitroxide, fluorophore and combination of both in the same molecule) in 2012 the focus was

on the synthesis of fluorescent probes of the rhodamine type. Their fluorescence spectra are sensitive to changes of pH in the local environment. We have synthesized derivatives of rhodamine labelled mannose, showing high affinity for binding to DC-SIGN receptor on dendritic cells. Binding to the DC-SIGN receptor triggers the process of endocytosis. In this way we have prepared useful molecular tools for the study of cellular structures (e.g., lys-

osomes) and transport mechanisms (e.g., the proposed internalization of the HIV virus), which can be studied by fluorescence micro-spectroscopy. We continued with the development of fluorescent probes of the coumarin type that are sensitive to the local environment (polarity).

The interaction of cancerostatic perifosine (OPP) with different cell lines was investigated by EPR, using a home-developed computer program EPRSIM. Perifosine belongs to the group of alkylphospholipids, a new class of anticancer agents, targeting directly the cell membrane and not DNA and showing a selective apoptotic response in tumour cells, sparing normal cells. The influence of OPP on the membrane fluidity of OPP-resistant MCF7, and OPP-sensitive MT3 breast-cancer cell lines, as well as the accumulation of spin labelled OPP in cells was investigated. The results were compared to those obtained on mouse fibroblast (L929) cell lines. OPP increases the membrane fluidity of all cell lines. However, irrespective of the finding that spin-labelled OPP accumulates better in the sensitive MT3 cells as in the less sensitive MCF7 cells, the changes in membrane fluidity are less pronounced in MT3. Our results show no correlation between the cell membrane fluidity, its changes under the influence of OPP and the sensitivity of cells to OPP. The only correlation we found was between OPP sensitivity and the cell growth rate.

In collaboration with the Biotechnical Faculty of Ljubljana the properties of a new class of liposomes prepared from archeal lipids (archeosomes) was investigated by EPR and fluorescence spectroscopy. It was found that the pH of the growth medium in the range between pH6 and pH8 does not influence the fluidity of the archeosome membrane. By computer simulation of EPR spectra we have found that the membranes are heterogeneous, but become homogeneous at temperatures above 70°C.

In collaboration with the Veterinary Faculty of Ljubljana we introduced the EPR method with spin trap Fe(DETC), to measure the production of a reactive nitric oxide radical (NO) in organs of live animals. We detected the formation of NO in organs of mice after a single oral gavage with live Escherichia coli. The measurements indicate an early systemic inflammatory response to the infection. Our investigations so far show EPR as a reliable and efficient method for the detection of NO radicals in living organisms.

One of our main activities is also the study of membrane structuring (Figure 24). In this respect it is important to note that different time and distance scales of methods can lead to very different conclusions regarding the stability of the heterogeneous structure of membranes. We are therefore trying to study observed phenomena and processes with complementary methods. This enables us to better understand the complex problems that we encounter. For example, beside the EPR method we have studied the interaction of cancerostatic OPP with lipid membranes also by attenuated total reflection Fourier transform infrared spectroscopy (ATR-FTIR). Consequently, we were able to confirm the influence of the composition of membranes on the level of OPP interaction with membranes. We were also able to exclude the influence of spin probes used in EPR on the OPP action, while no molecular probes are required for ATR-FTIR. The second example is the application of ATR-FTIR to examine the influence of protonation on the dynamics of the transformation of molecular bonds during the transition of a fluorescent dye from a cyclic to an open structure.

With the help of molecular dynamics (MD), we calculated the difference in the rotational diffusion of spin labels attached to the peptide, and surrounded by water or membrane. These results are the key to improving the empirical approximations of side-chain conformational space modelling (CSM). Such estimates allow us to significantly reduce the computational time needed for determining the size of the side-chain conformational space. This also enables us to solve inverse problems – for example, the structural characterization of membrane proteins. We found that the diffusion of the spin label in the membrane is approximately 5 to 10 times slower, but surprisingly the size of the available conformational space is very similar to the size available in water. We also used MD to select the 17 most appropriate cysteine mutants of a mechanism as a function of gate polarity. very interesting peptide, the N-terminal part of β-defensin, with has a different 3D structure in

a membrane or water environment. Peptide synthesis is still relatively expensive; by using MD simulations we can estimate the minimum number of key mutants needed for structural characterization. The resulting structure

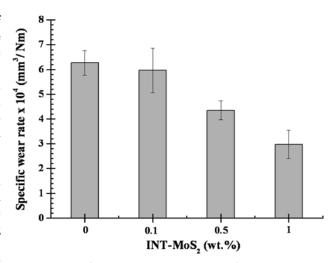


Figure 20. Wear of pure iPP and nanocomposites of iPP and MoS, nanotubes.

In the article "Impact of altered venous hemodynamic conditions on the formation of platelet layers in thromboemboli" published in Thrombosis Research, we showed that the shape of platelet inclusions in the blood clot can also be influenced by the flow of blood in the area of the clot formation and not only by the biochemistry of the corresponding processes.

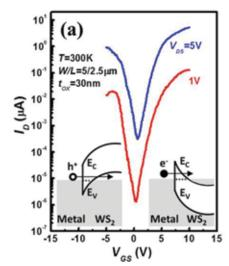


Figure 21. The drain current as a function of the gate voltage at different values of the gate voltage VGS indicates ~105x on/off ratio. The scheme presents an electron and hole conduction



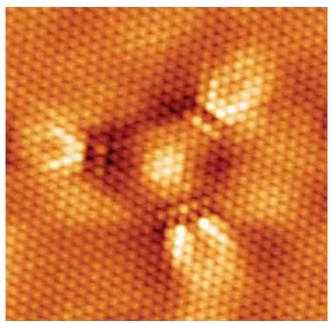


Figure 22. Atomic resolution STM image of Sb(111), showing a subsurface defect with 3-fold symmetry. (size $12 \times 12 \text{ nm}^2$, I_i =76 mV, U_i =0.8 nA, T_i =5K)

will be compared to the results of NMR and will highlight the benefits of our (CSM) method for the structural characterization of membrane proteins.

We confirmed that the coating of **titanate nanomaterials** on polyethylene terephthalate (PET) exhibits antimicrobial activity, even when exposed to ordinary fluorescent lamps. In comparison with conventional disinfection processes, such as chemical and steam cleaning, maintaining clean surfaces with the antimicrobial coatings is potentially much less demanding and does not leave behind harmful chemical residues. Given the encouraging results of the antimicrobial activity of titanate nanocoatings, we started to develop a prototype of air and waste-water cleaners.

We have shown that **dimerization of factor Xa** plays an important role in the process of blood clotting or coagulation, in collaboration with researchers from the University of North Carolina. Our results demonstrate that the dimerization site and factor Va-binding site are both located in the catalytic domain of factor Xa and that these sites are linked thermodynamically. We assume that the linkage between the dimer interface and factor Va-binding regions of factor Xa may have a physiological significance in blood coagulation. We speculate that factor Xa dimerization is a mechanism that limits prothrombinase formation when blood clotting is undesirable. We are investigating this possibility using model membranes.

Thrombolysis is a process in which the addition of specific reagents to the bloodstream can dissolve blood clots. So far, thrombolysis was in the literature dealt primarily as a biochemical process. However, in the last few

years we have shown that mechanical forces on the flow of the blood clot are also very important for successful thrombolysis. Therefore, thrombolysis can also be regarded as a kind of corrosion-erosion process. In the past year we published two articles which present a model of thrombolysis as a corrosion-erosion process: "Analysis of blood clot degradation fragment sizes in relation to plasma flow velocity".

Figure 23. Comparison of fluorescence microscopy (left column) and micro-spectroscopy (right column; colours code the position of fluorescence spectrum maximum). Upon phase transition of DPPC liposomes, the spectrum of fluorescent probe SPP268 shifts for approx. 1.5 nm.

Magnetic resonance imaging is a useful tool to show the **heterogeneity** of **blood clots**. With this method we can distinguish between areas that are predominantly composed of platelets, and are resistive to thrombolysis and areas that are predominantly composed of red blood cells and are more susceptible to thrombolysis. In the published article, we showed that the shape of the platelet inclusions in the blood clot can be explained by the flow of blood in the area of clot formation: "Impact of altered venous hemodynamic conditions on the formation of platelet layers in thromboemboli. *Thromb. res...*, 2012, vol. 129, issue 2, str. 158-163."

Magnetic resonance imaging (MRI) was used to study water distribution and its mobility in the common bean during soaking at room temperature and cooking of pre-soaked and dry bean. To obtain the total water uptake, a combination of two MRI methods were used: a 3D RARE method that emphasizes the area where highly mobile (bulk) water is present and the signal of low mobile (bound) water is weak or even not observed and a 3D SPI method that emphasizes the area where water restricted in motion is present, but suppressing the bulk water signal owing to the short repetition time. It was shown that by the combination of the 3D SPI and the 3D RARE imaging techniques a complete insight into water distribution in the bean can be obtained and simultaneously tracing of mobile and bound water that penetrated into the bean seed is feasible.

Controlled drug-delivery systems are widely used in the pharmaceutical industry because of their numerous advantages. For hydrophilic polymers, it is generally accepted that, once in contact with body fluids, they hydrate and swell, forming a gel layer that regulates the penetration of body fluids into the tablet and the dissolution of the incorporated drug. Therefore, the knowledge of the gel layer characteristics is of crucial importance for the

use of controlled drug delivery systems. A combination of different MRI methods enables an accurate determination of the medium penetration into the tablet as well as hydrogel formation *in situ*. This approach has been used to determine the influence of the highly soluble incorporated drug in matrix tablets of xanthan on the kinetics

of medium penetration and hydrogel formation. The influence of the drug was studied in media with different pH and ionic strengths. The impact of the drug on the hydrogel thickness was found to be dependent on the medium conditions. The drug does not change the hydrogel thickness in a water medium, whereas in acid medium the presence of the drug results in thinner hydrogel. The increased ionic strength in water medium also leads to the formation of the thinner hydrogel layer, while the effect of NaCl in HCl pH 1.2 medium being very small.

Magnetic resonance imaging allows monitoring of the distribution of electric current density in the conductive samples. By using current images in several different arrangements of electrodes, it is possible to determine the electrical conductivity of the sample and consequently also the electric field for a given electrode arrangement. This is of paramount importance in electroporation, which is a method in which by the use of high voltage the cell membrane is a tissue that is made temporarily permeable and therefore absorbs more drugs than normally, as for example anti-cancer drugs.

Figure 24. Spin label in three different environments: vacuum, water and membrane as calculated in MD.

Magnetic resonance imaging is also very efficient in showing soft tissues in teeth, especially dental pulp (Figure 25). This method can be used to study anatomy or dental pulp or may even be used to detect early effects of dental caries on the pulp. Latter can be detected by ADC mapping of the pulp region.

Our research has been supported by a number of international projects financed by the European Union within the Sixth and Seventh Frameworks. It was also supported within the bilateral Slovenian - USA, Slovenian - German and Slovenian - Greek and other scientific cooperations. In 2012, we had cooperations with 108 partners from Slovenia and abroad. Among them

- The high magnetic field centres in Grenoble, France, and Nijmegen, The Netherlands
- The high magnetic field cente at the University Florida, Tallahassee, Florida, USA
- The ETH, Zürich, Switzerland
- The Ioffe Institute in St. Petersburg, Russia
- The University of Duisburg, the University of Mainz and the University of Saarbrucken in
- The University of California, the University of Utah and the Liquid Crystal Institute, Kent, Ohio, USA
- National Institute for Research in Inorganic Materials, Tsukuba, Japan
- NCSR Demokritos, Greece
- Institut für Biophysik und Nanosystemforschung OAW, Graz, Austria
- Bioénergétique et Ingénierie des Protéines, CNRS Marseille, France
- Architecture et Fonction des Macromolécules Biologiques, CNRS Marseille, France
- The Max Delbruck Center for Molecular medicine in Berlin
- The Dartmouth Medical School, Hanover, NH, USA
- The Mayo Clinic, Rochester, USA made the above studies possible.

Figure 25. MRI image of a dental pulp in different stages of caries (lowest-ICDAS 0 to the maximum - ICDAS 6). Images on the left are T₁-weighted and show the anatomy of the dental pulp, images on the right are corresponding ADC maps in which regions affected by caries appear purple, while healthy pulp is in pink.

Some outstanding publications in 2012

- Guttmann, P., Rembein, S., Bittencourt, C., Umek, P., Ke, Xi., van Tandeloo, G., Ewels, Ch. P., Schneider, G.: Nanoscale spectroscopy with polarized X-rays by NEXAFS-TXM. Nature Photonics 6, 2012, pp. 25–29
- Dolinšek, J.: Electrical and thermal transport properties of icosahedral and decagonal quasicrystals. Chem. 2. Soc. Rev. 41, 2012, pp. 6730–6744
- Pregelj, M., Zorko, A., Zaharko, O., Arčon, D., Komelj, M., Hillier, A. D., Berger, H.: Persistent spin dynamics Intrinsic to amplitude-modulated long-range magnetic order. Phys. Rev. Lett. 109, 2012, 227202-1-5
- Novak, N., Pirc, R., Wencka, M., Kunnjak, Z.: High-resolution calorimetric study of PbMg 12, Nb₂₂O₂, single crystal. Phys. Rev. Lett. 109, 2012, 037601-1-5
- Zupančič, B., Diez-Berart, S., Finotello, D., Lavrentovich, O. D., Zalar, B.. Photoisomerization-controlled phase 5. segregation in a submicron confined azonematic liquid crystal. Phys. Rev. Lett. 108, 2012, 257801-1-5
- Vilfan, A.: Optimal shapes of surface slip driven self-propelled microswimmers. Phys. Rev. Lett. 109, 2012, 128105-1-5



- S. Mukhopadhyay, Martin Klanjšek, "Quantum-critical spin dynamics in quasi-one-dimensional antiferromagnets", Phys. rev. lett., vol. 109, no. 17, pp. 177206-1-177206-5, 2012.
- 8. Hwang, W. S., Remškar, M.: Transistors with chemically synthesized layered semiconductor WS₂ exhibiting 10⁵ room temperature modulation and ambipolar behavior. Appl. Phys. Lett. 101, 2012, 013107-1-4
- 9. Essone Mezeme, M., Kranjc, M., Bajd, F., Serša, I., Brosseau, Ch., Miklavčič, D.: Assessing how electroporation affects the effective conductivity tensor of biological tissues. Appl. Phys. Lett. 101, 2012, pp. 1–4
- 10. Bajd, F., Vidmar, J., Fabjan, A., Blinc, A., Kralj, E., Bizjak, N., Serša, I.: Impact of altered venous hemodynamic conditions on the formation of platelet layers in thromboemboli. Thromb. Res. 129, 2012, pp. 158–163

Some outstanding publications in 2011

- 1. Zorko, A., Jeglič, P., Potočnik, A., Arčon, D., Balčytis, A., Jagličić, Z., Liu, X., Tchougreeff, A. L., Dronskowski, A. L.: Unconventional magnetism in a nitrogen-containing analog of cupric oxide. Phys. Rev. Lett. 107, 2011, 047208
- Zorko, A. Pregelj, M. Potočnik, A., van Tol, J., Ozarowski, A., Simonet, V., Lejay, P., Petit, S., Ballou, R.: Role of antisymmetric exchange in selecting magnetic chirality in Ba₃NbFe₃Si2O₁₄. Phys. Rev. Lett. 107, 2011, 257203
- Vallejos, S., Stoycheva, T., Umek, P., Navio, C., Snyders, R., Bittencourt, C., Llobet, E., Blackman, C., Moniz, S., Corrieg, X.: Au nanoparticle-functionalised WO₃ nanoneedles and their application in high sensitivity gas sensor devices. Chem. Commun. (Lond., 1996) 47, 2011, p. 565
- 4. Kashimoto, S., Kocjan, A., Jagličić, Z., Jazbec, S., Iga, H., Ishimasa, T., Dolinšek, J.: Magnetic properties of s and hexagonal-Mn-6Si₁₈Cr₆ approximant phases of a dodecagonal quasicrystal. Phys. Rev. B 84, 2011, 224201
- 5. Loire, M., Simonet, V., Petit, S., Marty, K., Bordet, P., Lejay, P., Ollivier, J., Enderle, M., Steffens, P., Ressouche, E., Zorko, A., Ballou, R.: Parity-broken chiral spin dynamics in Ba₃NbFe₃Si₂₀. Phys. Rev. Lett.106, 2011, 207201
- Mikhaylov, G., Mikac, U., Magneva, A. A., Itin, I. V., Naiden, E. P., Psakhye, I. S., Babe, L., Reinheckel, T., Peters, C., Zeiser, R., Bogyo, M., Turk, V., Psahkye, S. G., Turk, B., Vasiljeva, O.: Ferri-liposomes as an MRI-visible drugdelivery system for targeting tumours and their microenvironment. Nature Nanotechnology 6, 2011, p. 594
- Fukuda, J., Žumer, S.: Quasi-two-dimensional Skyrmion lattices in a chiral nematic liquid crystal. Nature Communications 2, 2011, p. 5
- 8. Fukuda, J., Žumer, S.: Ring defects in a strong confined chiral liquid crystal. Phys. Rev. Lett.106, 2011, 097801
- Čopar, S., Žumer, S.: Nematic braids: topological invariants and rewiring of disclinations. Phys. Rev. Lett.106, 2011, 177801
- Ravnik, M., Alexander, G. P., Yeomans, J. M., Žumer, S.: Three-dimensional colloidal crystals in liquid crystalline blue phases. Proc. Natl. Acad. Sci. U. S. A. 108, 2011, 5188
- 11. Tkalec, U., Ravnik, M., Čopar, S., Žumer, S., Muševič, I.: Reconfigurable knots and links in chiral nematic colloids. Science (Wash. D.C.) 333, 2011, p. 62
- 12. Osterman, N., Vilfan, A.: Finding the ciliary beating pattern with optimal efficiency. Proc. Natl. Acad. Sci. U. S. A. 108, 2011, 15727
- 13. Muševič, I., Žumer, S.: Liquid crystals: maximizing memory. Nature Materials 10, 2011, p. 266

Awards and appointments

- 1. Primož Koželj: Prešern award of the Faculty of mathematics and Physics for Diploma thesis, University of Ljubljana, Ljubljana, Electrical, magnetic, and thermal properties of the δ-FeZn10 complex intermetallic phase,
- Samo Kralj: Golden sign, Maribor, University of Maribor
- 3. Miha Škarabot, Igor Muševič: Luckhurst Samulski Prize, Mainz, Liquid Crystals
- Nikola Novak: Best paper award, Ljubljana, 4th Student Conference of the Jožef Stefan International Postgraduate School, Jožef Stefan International Postgraduate School
- Gregor Posnjak: Prešern award of the Faculty of mathematics and Physics for Diploma thesis, Ljubljana, University of Ljubljana, Magnetic structure determination of one-dimensional antiferromagnet CuSe2O5 with neutron scattering
- 6. Brigita Rožič: Slovenian National L'oreal-UNESCO fellowship "For Women in Science 2012", Ljubljana, L'Oreal Slovenia d. o. o., Slovenian National commision for UNESCO and Slovenian Science Foundation
- 7. Uroš Tkalec: Glenn H. Brown Prize, Mainz, International Liquid Crystal Society

Organization of conferences, congresses and meetings

- 1. Workshop on Assembling of Superstructures in Soft matter, Ljubljana, Slovenia, 11.–13. 10. 2012
- 2. 8th Physicists Conference in Basic Research, Rimske Toplice, Slovenia, 19. 10. 2012

Patent granted

 Igor Muševič, Matjaž Humar, Spherical liquid crystal laser, SI23567 (A), Urad RS za intelektualno lastnino, 31.5.2012

INTERNATIONAL PROJECTS

NMR Spectrometer

Korea Basic Science Institute

Prof. Janez Dolinšek

MERCK - AFM investigations

Merck KGaA

Asst. Prof. Miha Škarabot

7. FP - HIERARCHY: Hierarchical assembly in controllable matrices; 215851, PITN-GA-2008-215851

European Commission

Prof. Igor Muševič

7. FP - UNCOSS: Underwater coastal sea surveyor

European Commission

Prof. Robert Blinc

7. FP - DIAGNO-RAIL: Combining innovative portable visual, accoustic, magnetic and NMR Methods with In-situ chemical diagnostic tools for effective failure assessment and maintenance strategy of rail and subway systems

European Commission

Prof. Janez Dolinšek

FP - LEMSUPER: Light element molecular superconductivity: An interdisciplinary approach

European Commission

Prof. Denis Arčon

FP - ESNSTM: Electron spin noise scanning tunneling microscopy

European Commission

Prof. Janez Dolinšek

FP - NanoMag: Magnetic nanoparticles and thin films for spintronic applications and high performance permanent magnets

European Commission

Prof. Janez Dolinšek

Structure and mechanism of cytoplasmic dynein

HFSP - International Human Frontier

Asst. Prof. Andrej Vilfan

10. COST MP1003: ESNAM - European scientific network for artificial muscles COST Office

Prof. Boštjan Zalar

11. COST; IMC-SRM: Network for intermetallic compounds as catalysts for steam reforming of methanol

COST Office

Prof. Janez Dolinšek

12. NATO ARW 984375: Magnetic resonance detection of explosives and illicit materials, 2.-7. 9. 2012, Turkey

NATO

Asst. Prof. Tomaž Apih

13. COST MP1201: Rational design of hybrid organic-inorganic interfaces: The next step towards advanced functional materials

COST Office

Dr. Polona Umek

- 14. Hierarchy Workshop 2012: Workshop on assembling of superstructures in soft matter Prof. Igor Muševič
- 15. Dielectric and electocaloric properties of advanced relaxor dielectric polymer films and nanotubes

Slovenian Research Agency

Asst. Prof. Vid Bobnar

16. Geometrically frustrated quantum magnetism

Slovenian Research Agency

Dr. Andrej Zorko

17. BI-FR/11-12-PROTEUS-008: Novel states of matter induced by frustration in quantum magnets

Slovenian Research Agency

Dr. Andrej Zorko

18. Hydrogen storage in metal hydrides and nanomaterials

Slovenian Research Agency

Asst. Prof. Tomaž Apih

19. Factor Xa dimerization and its role in prothrombinase complex formation and activity on membrane surfaces

Slovenian Research Agency

Dr. Marjeta Šentjurc

20. Syntesis, microscopy characterization and magneto resonance study of new functional nanomaterials

Slovenian Research Agency

Dr. Polona Umek

21. BI-FR/12-13-PROTEUS-001: Unconventional ground states of quantum matter Slovenian Research Agency

Dr. Martin Klanišek

22. Exotic electronic properties arising from geometrical symmetry

Slovenian Research Agency

Prof. Denis Arčon

RESEARCH PROGRAMS

Magnetic resonance and dielectric spectroscopy of "smart" new materials Prof Janez Dolinšek

Physics of soft matter, surfaces and nanostructures Prof. Slobodan Žumer

Experimental biophysics of complex systems Prof. Janez Stepišnik

R & D GRANTS AND CONTRACTS

Dentin evolution detected by spectroscopic means

Prof. Janez Štrancar

Novel ground states and quantum critical points in low-dimensional quantum spin systems

Dr. Andrej Zorko

Use of nanoparticles as additives in lubricants and in tribology Prof. Maja Remškar

Optical microresonators based on liquid crystals

Prof. Igor Muševič

New metallic materials for thermal storage of digital information

Design, formulation and characterization of biomimetic nanocomposite systems for effective tissue regeneration

Dr. Mojca Urška Mikac

Theory of the nematic nanodroplet and ordering of DNA, encapsidated in simple viruses

Asst. Prof. Andrej Vilfan

Collective and molecular dynamics of photosensitive liquid crystal elastomers Prof. Boštjan Zalar

Advanced ferroelectric polymeric and inorganic materials: giant electrocaloric effect and transport properties Prof. Zdravko Kutnjak

10. Hydrogen storage in Zr-based metallic glasses

Prof. Janez Dolinšek

New methods for the detection of N-14 nuclear quadrupole resonance Asst. Prof. Tomaž Apih

12. Molecular motors

Asst. Prof. Andrej Vilfan

Superconductivity and magnetism in new iron-based superconductors Dr. Peter Jeglič

Three dimensional assembling of colloidal structures in mesophases Prof. Slobodan Žumei

Hybrid nanomaterials for low-friction polymer composites and energy conversion Prof. Maja Remškar

16. Study of food processing and preparation by magnetic resonance imaging and spectroscopy methods

Prof. Igor Serša

Textured ceramic films for sensors and actuators

Prof. Zdravko Kutnjak

18. Use of green energy sources: New functional nanomaterials on the base of polyoxometalates and TiO2 nanostrucutres for production of hydrogen by catalytic Dr. Polona Umek

19. Oligomers of amyloidogenic proteins from a to z: biophysical properties, structure, function and mutual interactions Asst. Prof. Miha Škarabot

20. Biotechnological processes of treatment of lignocellulosic materials Prof. Janez Štrancar

21. Behaviour of disipative systems under extreme termo-mechanical loading Dr. Matej Pregelj

22. Eye Protection

Dr. Janez Pirš

23. New materials for power conversion: Oxide semiconductor thermoelectrics Prof. Boštjan Zalar

24. A spectrometer for automatic 14N nuclear quadrupole resonance characterization of new substances

Dr. Alan Gregorovič

TABANA: Targeting antimicrobial activity via micro/nano-structured sufaces for civil applications

Prof. Janez Štrancar

26. Nanomaterials and Scaffolds preparation and characterization Prof Janez Štrancar

CONPHIRMER: Counterfeit pharmaceuticals interception using radiofrequency methods in realtime

Asst. Prof. Tomaž Apih



NEW CONTRACTS

1. A spectrometer for automatic 14N nuclear quadrupole resonance characterization of new substances

Gorenje Household Appliances, d. d.

Dr. Alan Gregorovič

CONPHIRMER: Counterfeit pharmaceuticals interception using radiofrequency methods

Jožef Stefan International Postgraduate School Prof. Igor Muševič

AFM analyses Lek, d. d.

Prof. Igor Muševič

VISITORS FROM ABROAD

- Dr. Helena Godinho, Instituto Superior de Tehnico, Lisbon, Portugal, 15.-21. 1. 2012
- Dr. Pedro Sebastiao, Instituto Superior de Tehnico, Lisbon, Portugal, 15.-21. 1. 2012
- Dr. Igor Gvozdovskyy, Institute of Physics, National Academy of Sciences of Ukraine, Kyiv, Ukraine, 23. 1.-17. 2. 2012
- Dr. Vassilios Tzitzios, Institute Demokritos, Athens, Greece, 2. 2.-2. 4. 2012
- Yulia Pivovarova, IOFFE Physical Tehnical Institute, Saint Petersburg, Russian Federation, 19.-29. 2. 2012, 14. 10.-24. 11. 2012
- Prof. Yishay Manassen, Department of Physics, Ben Gurion University, Beersheba, Israel, 19.-22. 2. 2012
- Dr. Magdalena Wencka, Institute of Molecular Physics, Polish Academy of Sciences, Poznan, Poland, 1.-31. 3. 2012, 15. 9.-15. 10. 2012
- Dr. Sebastian Turczynski, Institute of Electronic Materials Technology, Warsaw, Poland, 1.-31. 3. 2012
- Dr. Hae Jin Kim, Nano-Energy Materials Team, Korea Basic Science Institute, Daejeon, South Korea, 1. 3.-28. 2. 2013
- Dr. Andriy Nych, Institute of Physics, National Academy of Science of Ukraine, Kyiv, Ukraine, 1. 3.–10. 4. 2012, 27. 5.–15. 7. 2012, 30. 9.–31. 10. 2012
- 11. Dr. Uliana Ognysta, Institute of Physics, National Academy of Science of Ukraine, Kyiv, Ukraine, 1. 3.-10. 4. 2012, 27. 5.-15. 7. 2012, 30. 9.-31. 10. 2012
- Dr. David Wilkes, Merck KGaA, Dermstadt, Germany, 5.-8. 3. 2012, 25.-29. 6. 2012, 15.-19. 10. 2012
- Dr. Michael Wittek, Merck KGaA, Dermstadt, Germany, 5.-8. 3. 2012, 25.-29. 6. 2012, 15.-19. 10. 2012
- 14. Dr. Mutsuo Igarashi, Department of Applied Physics, Gunma National college of Technology, Maebashi, Japan, 10. 3.-15. 3. 2012
- Dr. Sergio Diez, Dept. of Physics and Nuclear Engineering, Tehnical University of Catalonia, Barcelona, Spain, 19.-23. 3. 2012
- 16. Prof. George Nounesis, Institute Demokritos, Athens, Greece, 29. 3.-2. 4. 2012

- Nerea Sebastian Ugarteche, Dpto. Fisica Aplicada II, Facultad de Ciencia y Technologia, Universidad del Pais Vasco UPV/EHU, Leioa, Spain, 19. 3.–19. 6. 2012
- Dr. Nikolaus Nestle, BASF, Heidelberg, Germany, 24.-27. 4. 2012
- Dr. Surajit Dhara, School of Physics, Hyderabad, Andhra Pradesh, India, 29. 4.-15. 6. 2012
- 20. Dr. Jin Bae Lee, Korea Basic Science Institute, Daejeon, South Korea, 14. 5.–21. 5. 2012
- Dr. Won G. Hong, Korea Basic Science Institute, Daejeon, South Korea, 14. 5.-21. 5. 2012
- Songi Han, Korea Basic Science Institute, Daejeon, South Korea, 14. 5.-21. 5. 2012
- Giorgio Mirri, Radboud University Nijmegen, Nijmegen, Netherlands, 14. 5.-3. 6. 2012, 8.-23. 7. 2012
- Laura Cattaneo, Roadboud University Nijmegen, Nijmegen, Netherlands, 4.-16. 6. 2012, 9.-15. 7. 2012.
- Prof. Stephan Herminghaus, Max Planck Institute, University of Gottingen, Gottingen, Germany, 5.-8. 6. 2012
- Prof. Katsumi Tanigaki, Department of Physics, Tohoku University, Sendai, Japan, 4.-6. 7. 2012 Dr. Silviu Preda, Ilie Murguescu Institute of Physical Chemistry of the Romanian
- Academy, Bucharest, Romania, 16.-27. 7. 2012
- Dr. Mutsuo Igarashi, Department of Applied Physics, Gunma National college of Technology, Maebashin, Japan, 21. 7.–5. 8. 2012
- Dr. Mirta Herak, Institute of Physics, Zagreb, Croatia, 12.-13. 9. 2012
- Dr. Valentina Domenici, Dipartamento di Chimica e Chimica Industriale, Universita di Pisa, Pisa, Italy, 1.-6. 10. 2012
- Prof. Eung Je Woo, Kyung Hee University of Suwon, Impedance Imaging Research Center, Seoul, South Korea, 13.-16. 11. 2012
- Prof. Jin Keun Seo, Yonsei University, Seoul, South Korea, 13.–16. 11. 2012
- Prof. Oh In Kwon, Kunkuk University, Seoul, South Korea, 13.–16. 11. 2012
- Dr. Steffen Kraemer, Le Centre National de la Recherché Scientifique, Le Laboratoire National des Champs Magnetiques Intenses, Grenoble, France, 2.–6. 12. 2012

STAFF

- Asst. Prof. Tomaž Apih
- Prof. Denis Arčon*
- Asst. Prof. Vid Bobnar
- Prof. Janez Dolinšek*
- Dr. Cene Filipič
- Dr. Alan Gregorovič
- Dr. Peter Jeglič
- Dr. Martin Klanjšek
- Prof. Samo Kralj*
- 10. Prof. Zdravko Kutnjak
- 11. Prof. Adrijan Levstik, retired 29.07.12
- 12. Dr. Mojca Urška Mikac

13. Prof. Ígor Muševič*, Head

- 14. Dr. Janez Pirš
- 15. Asst. Prof. Dušan Ponikvar*, left 01.10.12
- 16. Prof. Albert Prodan, retired 01.03.12
- 17. Prof. Maja Remškar
- 18. Prof. Janez Seliger*
- Prof. Igor Serša
- 20. Prof. Janez Stepišnik
- 21. Asst. Prof. Miha Škarabot22. Prof. Janez Štrancar
- 23. Prof. Jurij Franc Tasič
- 24. Dr. Polona Umek
- 25. Dr. Herman Josef Petrus Van Midden
- 26. Asst. Prof. Andrej Vilfan
- 27. Prof. Boštjan Zalar
- Prof. Aleksander Zidanšek
- 29. Dr. Andrej Zorko
- Prof. Slobodan Žumer*

Postdoctorial associates

- 31. Asst. Prof. Zoran Arsov
- 32. Daniele Biglino, B. Sc.

- 33. Dr. Matej Bobnar
- 34. Dr. Anton Gradišek
- 35. Dr. Matjaž Humar
- 36. Dr. Andreja Jelen, left 01.10.12
- 37. Dr. Tilen Koklič
- 38. Dr. Stane Pajk*
- 39. Dr. Matej Pregelj
- 40. Dr. Brigita Rožič
- 41. Dr. Uroš Tkalec
- 42. Dr. Jernej Vidmar* 43. Dr. Stanislav Vrtnik
- 44. Dr. Blaž Zupančič
- 45. Dr. Erik Zupanič

Postgraduates

- 46. Kristjan Anderle, B. Sc.
- Franci Bajd, B. Sc.
- 48. Nina Bizjak, B. Sc.
- 49. Goran Casar, B. Sc.
- 50. Ana Dergan, B. Sc.
- 51. Andreja Eršte, B. Sc.
- 52. Maja Garvas, B. Sc.
- 53. Dr. Ivan Iskra, left 01.06.1254. Simon Jazbec, B. Sc.
- 55. Dalija Jesenek, B. Sc.
- Andrej Kocan* 57. Primož Koželj, B. Sc.
- 58. Andraž Krajnc, B. Sc., left 01.12.12
- 59. Marta Lavrič, B. Sc.
- 60. Ajasja Ljubetič, B. Sc.
- 61. Olga Malgina, B. Sc. 62. Bojan Marin*, M. Sc.
- 63. Jerneja Milavec, B. Sc.
- Jana Milenković, B. Sc. 65. Nikola Novak, B. Sc.

- 66. Dr. Adam Ostrowski
- 67. Gregor Posnjak, B. Sc.
- 68. Anton Potočnik, B. Sc.
- 69. Andraž Rešetič, B. Sc.
- 70. Melita Rutar, B. Sc.
- 71. Dr. Yuji Sasaki, left 01.11.12 72. Maja Trček, B. Sc.
- 73. Bernarda Urankar, B. Sc.
- 74. Iztok Urbančič, B. Sc.

75. Bojana Višić, B. Sc. **Technical officers**

- 76. Maja Češarek, B. Sc.
- 77. Marko Đorić, B. Sc.
- 78. Venkata Subba Rao Jampani, M. Sc.
- 79. Sandra Kure, B. Sc., left 18.06.12
- 80. Ivan Kvasić, B. Sc.
- 81. Bojan Ložar, B. Sc., died 16.01.12
- 82. Alma Mehle, B. Sc.
- 83. Maryam Nikkhou, M. Sc.
- 84. Milan Rožmarin, B. Sc.

85. Dr. Anna Ryzhkova

Technical and administrative staff

- 86. Andreja Berglez, B. Sc
- 87. Barbara Hrovatin, B. Sc.
- 88. Dražen Ivanov
- 89. Janez Jelenc, B. Sc.
- 90. Davorin Kotnik
- 91. Jože Luzar
- 92. Silvano Mendizza
- 93. Janja Milivojević
- 94. Iztok Ograjenšek
- 95. Silvija Pirš, retired 29.12.12
- 96. Ana Sepe, B. Sc.
- 98. Veselko Tihidrag Žagar, B. Sc., retired 28.07.12

- * part-time JSI member
- postgraduate financed by industry

BIBLIOGRAPHY

ORIGINAL SCIENTIFIC ARTICLE

- 1. Gerardo Abbandonato, Donata Catalano, Valentina Domenici, Boštjan Zalar, " ²H NMR orientational study of a probe dissolved in nematic solution and, used as crosslinker, in a liquid crystalline elastomer", Liq. cryst., vol. 39, no. 2, pp. 165-174, 2012.
- 2. Tetsuo Asaji, Joshiharu Ito, Janez Seliger, Veselko Žagar, Anton Gradišek, Tomaž Apih, "Phase transition and ring-Puckering motion in a metal organic perovskite [(CH₂)₃NH₂][Zn(HCOO)₃]", J. phys. chem., A Mol. spectrosc. kinet. environ. gen. theory, vol. 116, no. 51, pp. 12422-12428, 2012.
- 3. Franci Bajd, Matej Kranjc, Damijan Miklavčič, Igor Serša, "Current density imaging during tissue electroporation", Pril. - Maked. akad. nauk. umet., Odd. biol. med. nauki, vol. 33, no. 1, pp. 367-372.
- 4. Franci Bajd, Igor Serša, "A concept of thrombolysis as a corrosionerosion process verified by optical microscopy", Microcirc. (N.Y. N.Y. 1994), vol. 19, no. 7, pp. 632-641, 2012.
- 5. Franci Bajd, Jernej Vidmar, Aleš Blinc, Igor Serša, "Analysis of blood clot degradation fragment sizes in relation to plasma flow velocity", Gen. physiol. biophys., vol. 31, no. 3, pp. 237-245, 2012.
- 6. Franci Bajd, Jernej Vidmar, Andrej Fabjan, Aleš Blinc, Eduard Kralj, Nina Bizjak, Igor Serša, "Impact of altered venous hemodynamic conditions on the formation of platelet layers in thromboemboli", Thromb. res., vol. 129, issue 2, pp. 158-163, 2012.
- 7. Michael Philip Beeston et al. (6 authors), "Chemical and morphological characterization of aerosol particles at Mt. Krvavec, Slovenia, during the Eyjafjallajökull Icelandic volcanic eruption", Environ. sci. pollut. res. int., vol. 19, no. 1, pp. 235-243, 2012.
- 8. Carla Bittencourt, Peter Krüger, Maureen J. Lagos, Xiaoxing Ke, Gustaaf Van Tendeloo, Christopher Paul Ewels, Polona Umek, Peter Guttmann, "Towards atomic resolution in sodium titanate nanotubes using nearedge X-ray-absorption fine-structure spectromicroscopy combined with multichannel multiple-scattering calculations", Beilstein j. nanotechnol., vol. 3, pp. 789-797, 2012.
- 9. Matej Bobnar, Peter Jeglič, Martin Klanjšek, Zvonko Jagličić, Magdalena Wencka, Petar Popčević, Jovica Ivkov, Denis Stanić, Ana Smontara, Peter Gille, Janez Dolinšek, "Intrinsic anisotropic magnetic, electrical, and thermal transport properties of d-Al-Co-Ni decagonal quasicrystals", Phys. rev., B, Condens. matter mater. phys., vol. 85, no. 2, pp. 024205-1-024205-11, 2012
- 10. Vid Bobnar, X. Li, Goran Casar, Andreja Eršte, Sebastjan Glinšek, X. Qian, Q. M. Zhang, "Tailoring electrically induced properties by stretching relaxor polymer films", J. appl. phys., vol. 111, no. 8, pp. 083515-1-083515-4, 2012.
- 11. Janez Buh, Paul J. McGuiness, Nina Daneu, Denis Arčon, "Hydrogenation of the high-coercivity Nd-Fe-Al amorphous alloy", Intermetallics (Barking), vol. 31, pp. 152-156, 2012.
- 12. George Cordoyiannis, Dominic Kramer, Marta Lavrič, Heino Finkelmann, Zdravko Kutnjak, "Calorimetric investigation of the isotropic to smectic-A phase transition of smectic liquid-crystalline elastomers", In: Proecedings od the 11th European Conference on

- Liquid Crystals, ECLC 2011, 6-11 February 2011, Maribor, Slovenia, Molecular crystals and liquid crystals, vol. 553, no. 1, pp. 193-198, 2012.
- 13. Simon Čopar, Tine Porenta, Venkata Subba R. Jampani, Igor Muševič, Slobodan Žumer, "Stability and rewiring of nematic braids in chiral nematic colloids", *Soft matter*, vol. 8, iss. 33, pp. 8595-8600, 2012.

 14. Simon Čopar, Slobodan Žumer, "Topological and geometric
- decomposition of nematic textures", Phys. rev., E Stat. nonlinear soft matter phys. (Print), vol. 85, issue 3, pp. 031701-1-031701-7, 2012.
- 15. Katarina Ćirić, Andraž Kocjan, Anton Gradišek, Vasilij J. Koteski, Ana M. Kalijadis, Valentin Ivanovski, Zoran V. Laušević, Dragica Lj. Stojić, "A study on crystal structure, bonding and hydriding properties of Ti-Fe-Ni intermetallics - behind substitution of iron by nickel", Int. j. hydrogen energy, vol. 37, no. 10, pp. 8408-8417, 2012.
- 16. Jayasri Dontabhaktuni, Miha Ravnik, Slobodan Žumer, "Shape-tuning the colloidal assemblies in nematic liquid crystals", Soft matter, vol. 8, issue 5, pp. 1657-1663, 2012.
- . Nataša Drnovšek, Katja Rade, Radmila Milačič, Janez Štrancar, Saša Novak, "The properties of bioactive TiO2 coatings on Ti-based implants", Surf. coat. technol., vol. 209, pp. 177-183, 2012.
- 18. Andreja Eršte, Xian-Zhong Chen, Cheng-Liang Jia, Qun-Dong Shen, Vid Bobnar, "Dielectric investigations of relaxor reduced poly(vinylidene fluoride-trifluoroethylene) copolymer in DC bias electric field", In: Proceedigs of the 12th European Meeting on Ferroelectricity, EMF12, June 26th - July 1st 2011, Bordeaux, France, Ferroelectrics, vol. 427, pp. 157-162, 2012
- 19. Andreja Eršte, Xian-Zhong Chen, Z.-X. Cheng, Qun-Dong Shen, Vid Bobnar, "Structural and dielectric properties of poly(vinylidene fluoride)-based terpolymer/copolymer blends developed on aluminum foil", J. appl. phys., vol. 112, no. 5, pp. 053505-1-053505-5, 2012
- 20. Melvin Essone Mezeme, Matej Kranjc, Franci Bajd, Igor Serša, Christian Brosseau, Damijan Miklavčič, "Assessing how electroporation affects the effective conductivity tensor of biological tissues", Appl. phys. lett., vol. 101, no. 21, pp. 1-4, 2012.
- 21. Cene Filipič, A. Moguš-Milanković, L. Pavić, M. Karabulut, Adrijan Levstik, "Polarons in boron doped iron phosphate glasses", J. non-cryst. solids, vol. 358, no. 20, pp. 2793-2795, 2012.
- 22. Cene Filipič, A. Moguš-Milanković, L. Pavić, K. Srilatha, N. Veeraiah, Adrijan Levstik, "Polaronic behavior of MnO doped LiI - AgI - B2O3 glass", J. appl. phys., vol. 112, no. 7, pp. 073705-1-073705-3, 2012.
- 23. Tomaž Finkšt, Jurij F. Tasič, Marjeta Terčelj-Zorman, Matej Zajc, "Autofluorescence bronchoscopy image processing in the selected colour spaces", Stroj. vestn., vol. 58, no. 9, pp. 501-508, 2012.
- Albert Frish, K. Aikawa, M. Mark, A. Rietzler, J. Schindler, Erik Zupanič, R. Grimm, F. Ferlaino, "Narrow-line magneto-optical trap for erbium", Phys. rev., A, vol. 85, no. 5, pp. 051401-1-051401-5, 2012.
- 25. Marko Gosak, Matjaž Perc, Samo Kralj, "The impact of static disorder on vibrational resonance in a ferroelectric liquid crystal", In: Proecedings od the 11th European Conference on Liquid Crystals,



- ECLC 2011, 6-11 February 2011, Maribor, Slovenia, *Molecular crystals and liquid crystals*, vol. 553, no. 1, pp. 13-20, 2012.
- 26. Biljana Govedarica, Tamás Sovány, Klára Pintyé-Hodi, Miha Škarabot, Saša Baumgartner, Igor Muševič, Stanko Srčič, "Addressing potent single molecule AFM study in prediction of swelling and dissolution rate in polymer matrix tablets", Eur. j. pharm. biopharm., vol. 80, no. 1, pp. 217-225, 2012.
- 27. Peter Guttmann, Stefan Rembein, Carla Bittencourt, Polona Umek, Xiaoxing Ke, Gustaaf Van Tendeloo, Christopher Paul Ewels, G. Schneider, "Nanoscale spectroscopy with polarized X-rays by NEXAFS-TXM", Nat. photonics (Print), vol. 6, no. 1, pp. 25-29, 2012.
 28. Wan Sik Hwang et al. (11 authors), "Transistors with chemically
- 28. Wan Sik Hwang et al. (11 authors), "Transistors with chemically synthesized layered semiconductor WS₂ exhibiting 10⁵ room temperature modulation and ambipolar behavior", Appl. phys. lett., vol. 101, no. 1, pp. 013107-1-013107-4, 2012.
- 29. Simon Jazbec, P. Koželj, Stanislav Vrtnik, Zvonko Jagličić, Petar Popčević, Jovica Ivkov, D. Stanić, Ana Smontara, Michael Feuerbacher, Janez Dolinšek, "Electrical, magnetic, and thermal properties of the $\delta-\text{FeZn}_{10}$) complex intermetallic phase", *Phys. rev., B, Condens. matter mater. phys.*, vol. 86, no. 6, pp. 064205-1-064205-8, 2012.
- Andreja Jelen, Vili Bukošek, Janez Dolinšek, "Viscoelastic properties and reinforcement performance of the MoS₂ nanotubes-polymer composite", *International journal of material science*, vol. 2, no. 1, pp. 20-26, 2012.
- 31. Janez Jelenc, Maja Remškar, "Friction on a single MoS2 nanotube", Nanoscale research letters, vol. 7, pp. 208-1-208-17, 2012.
- 32. Miran Jeromel, Vladimir Jevtič, Igor Serša, Matija Tomšič, Matija Tomšič, "Quantification of synovitis in the cranio-cervical region: dynamic contrast enhanced and diffusion weighted magnetic resonance imaging in early rheumatoid arthritis: a feasibility follow up study", Eur. j. radiol., vol. 81, no. 11, pp. 3412-3419, 2012.
- 33. Dalija Jesenek, Ivan Gerlič, Anja Višnikar, Robert Repnik, Samo Kralj, "Thin nemantic films: laboratory of physics for topological defects", In: Proecedings od the 11th European Conference on Liquid Crystals, ECLC 2011, 6-11 February 2011, Maribor, Slovenia, Molecular crystals and liquid crystals, vol. 553, no. 1, pp. 153-160, 2012.
- 34. Dalija Jesenek, Šárka Perutková, Veronika Kralj-Iglič, Samo Kralj, Aleš Iglič, "Exocytotic fusion pore stability and topological defects in the membrane with orientational degree of ordering", *Cell Calcium*, vol. 52, no. 3/4, pp. 277-282, 2012.
- 35. Mitjan Kalin, Janez Kogovšek, Maja Remškar, "Mechanisms and improvements in the friction and wear behavior using MoS2 nanotubes as potential oil additives", *Wear*, vol. 280/281, iss. [4], pp. 36-45, 2012.
- 36. Martin Klanjšek, Anton Gradišek, Andraž Kocjan, Matej Bobnar, Peter Jeglič, Magdalena Wencka, Zvonko Jagličić, Petar Popčević, Jovica Ivkov, Ana Smontara, Peter Gille, M. Armbrüster, Yuri Grin, Janez Dolinšek, "PdGa intermetallic hydrogenation catalyst: an NMR and physical property study", J. phys., Condens. matter, vol. 24, no. 8, pp. 085703-1-085703-9, 2012.
- 37. Andraž Kocjan, Anton Gradišek, Nina Daneu, Tomaž Apih, Paul J. McGuiness, Spomenka Kobe, "Structural and magnetic changes in hydrogenated TiFe_{1-x}Ni_x alloys", *J. magn. magn. mater.*, vol. 324, issue 13, pp. 2043-2050, 2012.
- 38. Tilen Koklič, Janez Štrancar, "Lysolipid containing liposomes for transendothelial drug delivery", *BMC research notes*, vol. 5, art. no. 139, 7 pp., april 2012.
- 39. Samo Kralj, George Cordoyiannis, Dalija Jesenek, Aleksander Zidanšek, Gojmir Lahajnar, Nikola Novak, Heinz Amenitsch, Zdravko Kutnjak, "Dimensional crossover and scaling behavior of a smectic liquid crystal confined to controlled-pore glass matrices", *Soft matter*, vol. 8, issue 8, pp. 2460-2470, 2012.
- Samo Kralj, Robert Repnik, "Patterns in symmetry breaking transitions", In: *Philosophy of mind and cognitive modelling in education - 2012*, (Problems of education in the 21st century, vol. 46), Vincentas Lamanauskas, ed., Siauliai, Scientific Methodological Center Scientia Educologica, 2012, pp. 74-84.
- 41. Matej Kranjc, Franci Bajd, Igor Serša, Eung Je Woo, Damijan Miklavčič, "Ex vivo and in silico feasibility study of monitoring electric field distribution in tissue during electroporation based treatments", *PloS one*, vol. 7, no. 9, pp. 1-8, Sep. 2012.
- 42. Jolanta N. Latosińska, M. Latosińska, Janez Seliger, Veselko Žagar, "An innovative method for the non-destructive identification of photodegradation products in solid state: ¹H-¹⁴N NMR-NQR and DFT/QTAIM study of photodegradation of nifedipine (antihypertensive) to nitrosonifedipine (potential anti-oxidative)", *Eur. j. pharm. sci.*, vol. 47, iss. 1, pp. 97-107, 2012.

- 43. Jolanta N. Latosińska, M. Latosińska, Janez Seliger, Veselko Žagar, J. K. Maurin, Z. Kazimierczuk, "Nature of isomerism of solid isothiourea salts, inhibitors of nitric oxide synthases, as studied by ¹H-¹⁴N quadrupole double resonance, x-ray, and density functional theory/quantum theory of atoms and molecules", *J. phys. chem., A Mol. spectrosc. kinet. environ. gen. theory*, vol. 116, issue 5, pp. 1445-1463, 2012
- 44. Jolanta N. Latosińska, M. Latosińska, Marzena Agnieszka Tomczak, Janez Seliger, Veselko Žagar, J. K. Maurin, "Conformations and intermolecular interactions pattern in solid chloroxylenol and triclosan (API of anti-infective agents and drugs): a 35Cl NQR, ¹H-¹⁴N NQDR, x-ray and DFT/QTAIM study", *Magn. reson. chem.*, vol. 50, pp. 89-105, 2012.
- 45. Jolanta N. Latosińska, Janez Seliger, Veselko Žagar, D. V. Burchardt, "A comparative study of the hydrogen-bonding patterns and prototropism in solid 2-thiocytosine (potential antileukemic agent) and cytosine, as studied by ¹H—¹⁴N NQDR and QTAIM/ DFT", J. mol. model., vol. 18, no. 1, pp. 11-26, 2012.
- Andrija Lebar, George Cordoyiannis, Zdravko Kutnjak, Boštjan Zalar, "The isotropic-to-nematic conversion in liquid crystalline elastomers", *Adv. polym. sci.*, vol. 250, pp. 147-185, 2012.
- 47. Jin Bae Lee, Won G. Hong, Hae Jin Kim, Zvonko Jagličić, Simon Jazbec, Magdalena Wencka, Andreja Jelen, Janez Dolinšek, "Canted antiferromagnetism on a nanodimensional spherical surface geometry: the case of MnCO₃ small hollow nanospheres", *Phys. rev., B, Condens. matter mater. phys.*, vol. 86, no. 22, pp. 224407-1-224407-11, 2012.
- Marko Likon, Maja Remškar, Vilma Ducman, Franc Švegl, "Populus seed fibers as a natural source for production of oil super absorbents", *J. environ. manag.*, 1-10 pp., 2012.
- Sheng-Guo Lu, Brigita Rožič, Q. M. Zhang, Zdravko Kutnjak, Raša Pirc, "Electrocaloric effect in ferroelectric polymers: [invited paper]", Appl. phys., A, Mater. sci. process. (Print), vol. 107, no. 3, pp. 559-566, 2012.
- 50. Alberto Marini, Blaž Zupančič, Valentina Domenici, Benedetta Mennucci, Boštjan Zalar, Carlo Alberto Veracini, "A photosensitive liquid crystal studied by ¹⁴N NMR, ²H NMR, and DFT calculation", *ChemPhysChem*, vol. 13, no. 17, pp. 3958-3965, 2012.
- 51. Urška Mikac, Ana Sepe, Julijana Kristl, Saša Baumgartner, "The use of a combination of different MR methods to study swelling of hydrophilic xanthan matrix tablets at different pHs", *Pril. Maked. akad. nauk. umet., Odd. mat.-teh. nauki*, vol. 33, no. 1, pp. 391-395, 2012.
- 52. Maja Milfelner, Milan Ambrožič, Marjan Krašna, Matej Cvetko, Aleksander Zidanšek, Robert Repnik, "Visualization of nematic director field with the RGB color system", In: Proecedings od the 11th European Conference on Liquid Crystals, ECLC 2011, 6-11 February 2011, Maribor, Slovenia, Molecular crystals and liquid crystals, vol. 553, no. 1, pp. 50-57, 2012.
- S. Mukhopadhyay, Martin Klanjšek, "Quantum-critical spin dynamics in quasi-one-dimensional antiferromagnets", *Phys. rev. lett.*, vol. 109, no. 17, pp. 177206-1- 177206-5, 2012.
- 54. Mohammed Naffakh, Ana M. Díez-Pascual, Maja Remškar, Carlos Marco, "New inorganic nanotube polymer nanocomposites: improved thermal, mechanical and tribological properties in isotactic polypropylene incorporating INT MoS₂", *J. mater. chem.*, vol. 22, no. 33, pp. 17002-17010, 2012.
- 55. Cristina Navío *et al.* (11 authors), "Gold clusters on $\rm WO_3$ nanoneedles grown via AACVD: XPS and TEM studies", *Mater. chem. phys.*, vol. 134, issue 2-3, pp. 809-813, 2012.
- 56. Nikola Novak, George Cordoyiannis, Zdravko Kutnjak, "Dielectric and heat capacity study of $(Pb(Mg_{1/3}Nb_{2/3})O_3)_{0.74}(PbTiO_3)_{0.26}$ ferroelectric relaxor near the cubic-tetragonal-Rrombohedral triple point", In: Proceedigs of the 12th European Meeting on Ferroelectricity, EMF12, June 26th July 1st 2011, Bordeaux, France, Ferroelectrics, vol. 428, no. 1, pp. 43-48, 2012.
- 57. Nikola Novak, Raša Pirc, Zdravko Kutnjak, "Impact of the electric field on the freezing dynamics of Pb(Mg_{1/3}Nb_{2/3})O₃", Ferroelectrics, vol. 426, no. 1, pp. 31-37, 2012.
- 58. Nikola Novak, Raša Pirc, Magdalena Wencka, Zdravko Kutnjak, "Highresolution calorimetric study of Pb(Mg_{1/3}Nb_{2/3})O₃ single crystal", *Phys. rev. lett.*, vol. 109, no. 3, pp. 037601-1-037601-5, 2012.
- 59. Nikola Novak, Brigita Rožič, Janez Holc, Marija Kosec, Raša Pirc, Zdravko Kutnjak, "Thermal response at the dipolar-glass to ferroelectric transition in structuraly disordered ferroelectric materials: special issue: professor Wolfgang Kleemann in honor of his 70th birthday", Ferroelectrics, vol. 426, no. 1, pp. 223-229, 2012.
- Sara Novak, Damjana Drobne, Janez Valant, Živa Pipan Tkalec, Primož Pelicon, Primož Vavpetič, Nataša Grlj, Ingrid Falnoga, Darja Mazej,

- Maja Remškar, "Cell membrane integrity and internalization of ingested TiO2 nanoparticles by digestive gland cells of a terrestrial isopod", Environ. toxicol. chem., vol. 31, issue 5, pp. 1083-1090, 2012.
- 61. Raša Pirc, Zdravko Kutnjak, Nikola Novak, "Compressible spherical dipolar glass model of relaxor ferroelectrics", J. appl. phys., vol. 112, no. 11, pp. 114122-1-114122-5, 2012.
- 62. Raša Pirc, Brigita Rožič, Zdravko Kutnjak, Robert Blinc, Xinyu Li, M. Zhang, "Electrocaloric effect and dipolar entropy change in ferroelectric polymers: special issue: professor Wolfgang Kleemann in honor of his 70th birthday", Ferroelectrics, vol. 426, no. 1, pp. 38-44,
- 63. Emil Plesnik, Olga Malgina, Jurij F. Tasič, Matej Zajc, "Detection of the electrocardiogram fiducial points in the phase space using the euclidian distance measure", Med. eng. phys., vol. 34, no. 4, pp. 524-529, May 2012
- 64. Rok Podlipec, Tilen Koklič, Janez Štrancar, Janez Mravljak, Marjeta Sentjurc, "Influence of cancerostatic perifosine on membrane fluidity of liposomes and different cell lines as measured by electron paramagnetic resonance", Croat. med. j., vol. 53, no. 6, pp. 570-579,
- 65. Tine Porenta, Miha Ravnik, Slobodan Žumer, "Complex field-stabilised nematic defect structures in Laguerre-Gaussian optical tweezers", Soft matter, vol. 8, issue 6, pp. 1865-1870, 2012.
- 66. Anton Potočnik, Nicola Manini, Matej Komelj, Erio Tosatti, Denis Arčon, "Orthorhombic fulleride (CH3NH2)K3C60 close to Mott-Hubbard instability: ab initio study", Phys. rev., B, Condens. matter mater. phys., vol. 86, no. 8, pp. 085109-1-085109-7, 2012.
- 67. Tomaž Požrl, Matevž Kunaver, Matevž Pogačnik, Andrej Košir, Jurij F. Tasič, "Improving human-computer interaction in personalized TV recommender", Electr. comput. eng. (Shiraz), vol. 36, no. E1, pp. 19-36,
- 68. Matej Pregelj, Oksana Zaharko, A. Günther, A. Loidl, V. Tsurkan, S. Guerrero, "Magnetic ground state and two-dimensional behavior in pseudo-kagome layered system Cu₃Bi(SeO₃)₂O₂Br", Phys. rev., B, Condens. matter mater. phys., vol. 86, no. 14, pp. 144409-1-144409-7,
- 69. Matej Pregelj et al. (14 authors), "Multiferroic FeTe₂O₅Br: alternating spin chains with frustrated interchain interactions", Phys. rev., B, Condens. matter mater. phys., vol. 86, no. 5, pp. 054402-1-054402-6,
- 70. Matej Pregelj, Andrej Zorko, Oksana Zaharko, Denis Arčon, Matej Komelj, A. D. Hillier, Helmuth Berger, "Persistent spin dynamics Intrinsic to amplitude-modulated long-range magnetic order", Phys. rev. lett., vol. 109, no. 22, pp. 227202-1-227202-5, 2012.
- 71. Robert Repnik, Vlad Popa-Nita, Samo Kralj, "Mixtures of nanoparticles and liquid crystal phases exhibiting topological defects", In: Proceedings of the 14th International Topical Meeting Optics of Liquid Crystals (OLC 2011), Molecular crystals and liquid crystals, vol. 560, iss. 1, pp. 115-122, 2012.
- 72. Tadej Rojac, Barbara Malič, Marija Kosec, Maria Połomska, Bożena Hilczer, Blaž Zupančič, Boštjan Zalar, "Mechanochemical synthesis of NaNbO₃: a complementary study of reaction mechanism using Raman spectroscopy and quadrupole perturbed ²³Na nuclear magnetic resonance", Solid state ion., vol. 215, vol. 215, pp. 1-6, 2012.
- 73. Riccardo Rosso, Epifanio G. Virga, Samo Kralj, "Parallel transport and defects on nematic shells", In: Trends in thermodynamics and materials theory, Continuum mechanics and thermodynamics, vol. 24, iss. 4/6, pp. 643-664, 2012.
- Brigita Rožič, Marko Jagodič, Sašo Gyergyek, Mihael Drofenik, Samo Kralj, Zvonko Jagličić, Zdravko Kutnjak, "Mixtures of magnetic nanoparticles and the ferroelectric liquid crystal: new soft magnetoelectrics", In: Proceedings of the 13th International Conference on Ferroelectric Liquid Crystals, August 28 - September 2, 2011, Ontario, Canada, Ferroelectrics, vol. 431, no. 1, pp. 150-153,
- 75. Brigita Rožič, Barbara Malič, Hana Uršič, Janez Holc, Marija Kosec, Sheng-Guo Lu, Q. M. Zhang, Zdravko Kutnjak, "The giant electrocaloric effect in inorganic and organic ferroelectric relaxor systems", In: Proceedigs of the 12th European Meeting on Ferroelectricity, EMF12, June 26th - July 1st 2011, Bordeaux, France, Ferroelectrics, vol. 430, no. 1, pp. 98-102, 2012.
- 76. Brigita Rožič, Hana Uršič, Janez Holc, Marija Kosec, Zdravko Kutnjak, "Direct measurements of the electrocaloric effect In substrate-free PMN-0.35pt thick films on a platinum layer", In: ISIF 2012, Integrated ferroelectrics, vol. 140, no. 1, pp. 161-165, 2012.
- 77. Mitja Rupreht, Vladimir Jevtič, Igor Serša, Matjaž Vogrin, Marko Jevšek, "Evaluation of the tibial tunnel after intraoperatively administered

- platelet-rich plasma gel during anterior cruciate ligament reconstruction using diffusion weighted and dynamic contrastenhanced MRI", J. magn. reson. imaging, pp. 1-8, 2012.
- 78. Mitja Rupreht, Vladimir Jevtič, Igor Serša, Matjaž Vogrin, Tomaž Šeruga, Marko Jevšek, "Quantitative evaluation of the tibial tunnel after anterior cruciate ligament reconstruction using diffusion weighted and dynamic contrast enhanced MRI: a follow-up feasibility study", Skelet. radiol., vol. 41, no. 5, pp. 569-574, 2012.
- 79. P. Sathyanarayana, Venkata Subba R. Jampani, Miha Škarabot, Igor Muševič, K. V. Le, Hideo Takezoe, S. Dhara, "Viscoelasticity of ambienttemperature nematic binary mixtures of bent-core and rodlike molecules", Phys. rev., E Stat. nonlinear soft matter phys. (Print), vol. 85, no. 1, pp. 011702-1-011702-9, 2012
- 80. David Seč, Teresa Lopez-Leon, M. Nobili, C. Blanc, Alberto Fernandez-Nieves, Miha Ravnik, Slobodan Žumer, "Defect trajectories in nematic shells: role of elastic anisotropy and thickness heterogeneity", Phys. rev., E Stat. nonlinear soft matter phys. (Print), vol. 86, iss. 2, pp. 020705-1-020705-4, 2012.
- 81. David Seč, Tine Porenta, Miha Ravnik, Slobodan Žumer, "Geometrical frustration of chiral ordering in cholesteric droplets", Soft matter, vol. 8, no. 48, pp. 11982-11988, 2012.
- 82. Janez Seliger, Veselko Žagar, "Nuclear quadrupole resonance characterization of carbamazepine cocrystals", Solid state nucl. magn. reson., vol. 47/48, pp. 47-52, 2012.
- 83. Janez Seliger, Veselko Žagar, "Unusual electron charge density in carboxylic acid, 170 quadrupole coupling in cis-cyclobutane-1,2dicarboxylic acid", J. phys. chem., A Mol. spectrosc. kinet. environ. gen. theory, vol. 116, iss. 26, pp. 7139-7146, 2012.
- 84. Janez Seliger, Veselko Žagar, M. Latosińska, Jolanta N. Latosińska, "Electron configuration and hydrogen-bonding pattern in several thymine and uracil analogues studied by $\,^1{\rm H}-\,^{14}{\rm N}$ NQDR and DFT/QTAIM", J. phys. chem., B Condens. mater. surf. interfaces biophys., vol. 116, iss. 30, pp. 8793-8804, 2012.
- 85. Igor Serša, "Magnetic resonance microscopy in biomedical research", Pril. - Maked. akad. nauk. umet., Odd. biol. med. nauki, vol. 33, no. 1, pp. 435-439, 2012
- 86. Janez Stepišnik, Bernd Fritzinger, Ulrich Scheler, Aleš Mohorič, "Selfdiffusion in nanopores studied by the NMR pulse gradient spin echo", Europhys. lett., vol. 98, no. 5, pp. 57009-p1-57009-p4, 2012
- 87. Drago Strle, Bogdan Štefane, Uroš Nahtigal, Erik Zupanič, Franc Požgan, Ivan Kvasić, Marijan Maček, Janez Trontelj, Igor Muševič, "Surface-functionalized MEMS capacitive sensors and CMOS electronics for vapor Trace detection of explosives", IEEE sens. j., vol. 12, issue 5, pp. 1048-1057, 2012.
- 88. Milan Svetec, Samo Kralj, Vlad Popa-Nita, "Disorder-driven gradual transition of the continuous symmetry-breaking phase transition", Anali PAZU, vol. 2, no. 1, pp. 6-14, 2012.
- 89. Dušan Šušterčič, Igor Serša, "Human tooth pulp anatomy visualization by 3D magnetic resonance microscopy", Radiol. oncol. (Ljubl.), vol. 46, no. 1, pp. 1-7, I, 2012.
- 90. Marko Tkalčič, Andrej Košir, Jurij F. Tasič, "The LDOS-PerAff-1 corpus of facial-expression video clips with affective, personality and userinteraction metadata", J. Multimodal User Interfaces (Print.), vol., no.,
- 91. Marko Tkalčič, Ante Odić, Andrej Košir, Jurij F. Tasič, "Impact of implicit and explicit affective labeling on a recommender system's performance", In: Advances in user modeling: revised selected papers, Lecture notes in computer science, vol.7138, pp. 342-354, 2012
- 92. Polona Umek, Carla Bittencourt, Alexandre Gloter, Robert Dominko, Zvonko Jagličić, Pavel Cevc, Denis Arčon, "Local coordination and valence states of cobalt in sodium titanate nanoribbons", The journal of physical chemistry. C, Nanomaterials and interfaces, vol. 116, no. 20, pp. 11357-11363, 2012.
- 93. Polona Umek, Romana Cerc Korošec, "The impact of K+ content on the structural transformations and morphological changes during the thermal treatment of $\alpha - MnO_2$ nanorods", Mater. res. bull., vol. 47, issue 6, 1523-1528, 2012.
- 94. Jernej Vidmar, Ksenija Cankar, Lidija Nemeth, Igor Serša, "Assessment of the dentin-pulp complex response to caries by ADC mapping", NMR biomed., vol. 25, issue 9, pp. 1056-1062, 2012.
- 95. Andrej Vilfan, "Generic flow profiles induced by a beating cilium", The European physical journal. E, Soft matter, vol. 35, no. 8, pp. 72-1-72-11,
- 96. Andrej Vilfan, "Optimal shapes of surface slip driven self-propelled microswimmers", Phys. rev. lett., vol. 109, no. 12, pp. 128105-1-128105-5, 2012.



- 97. Andrej Vilfan, "Out of touch, but not out of sync: viewpoint", *Physics*, vol. 5, pp. 107-1-107-3, 2012.
- Mojca Vilfan, Gašper Kokot, Andrej Vilfan, Natan Osterman, Blaž Kavčič, Igor Poberaj, Dušan Babič, "Analysis of fluid flow around a beating artificial cilium", *Beilstein j. nanotechnol.*, vol. 3, pp. 163-171, 2012.
- Marko Viršek, Nikola Novak, Cene Filipič, Peter Kump, Maja Remškar, Zdravko Kutnjak, "Transport properties in MoS₂ selective morphology system", *J. appl. phys.*, vol. 112, no. 10, pp. 103710-1-103710-6, 2012.
- 100. Blaž Zupančič, S. Diez-Berart, Daniele Finotello, Oleg D. Lavrentovich, Boštjan Zalar, "Photoisomerization-controlled phase segregation in a submicron confined azonematic liquid crystal", *Phys. rev. lett.*, vol. 108, no. 25, pp. 257801-1-257801-5, 2012.
- 101. Slobodan Žumer, Jun-ichi Fukuda, Miha Ravnik, "Confined colloidal blue phases with potential for photonics", In: Proceedings of the 14th International Topical Meeting: optics of liquid crystals (OLC 2011), part III of III: Marriott, Yerevan, Armenia, September 25 October 1, 2011, Molecular crystals and liquid crystals, vol. 561, iss. 1, pp. 107-114, 2012.

REVIEW ARTICLE

- Janez Dolinšek, "Electrical and thermal transport properties of icosahedral and decagonal quasicrystals", Chem. Soc. rev., vol. 41, no. 20, pp. 6730-6744, 2012.
- 2. Janez Dolinšek, Zvonko Jagličić, "Spin-glass properties of quasicrystals and complex metallic alloys", *J. anal. sci. technol.*, vol. 3, no. 1, pp. 1-41, 2012.
- Janez Seliger, Veselko Žagar, "New methods for detection of ¹⁴N NQR frequencies", Appl. magn. reson., vol. 43, iss. 4, pp. 469-484, 2012.

PUBLISHED SCIENTIFIC CONFERENCE CONTRIBUTION (INVITED LECTURE)

- 1. Jun-ichi Fukuda, Slobodan Žumer, "Simulation of a cholesteric blue phase in a thin cell: exotic defect structures and their response to an electric field: [invited talk]", In: *Emerging liquid crystal technologies VII: 22-25 January 2012, San Francisco, California, United States,* (Proceedings of SPIE, the International Society for Optical Engineering, vol. 8279), Liang-Chy Chien, ed., Bellingham, SPIE, cop. 2012, pp. 82790V-1-82790V-6.
- Maja Remškar, "Nanodelci lastnosti in uporaba", In: Nanotehnologije in nanoživila, 27. Bitenčevi živilski dnevi 2012 = 27th Food Technology Days 2012 dedicated to prof. F. Bitenc, 26. september 2012, Ljubljana, Lea Demšar, ed., Božidar Žlender, ed., Ljubljana, Biotehniška fakulteta, Oddelek za živilstvo, 2012, pp. 1-10.
- Slobodan Žumer, Tine Porenta, Miha Ravnik, "Complex field-induced nematic defect structures in Laguerre-Gaussian optical tweezers", In: *Liquid Crystals XVI*, (Proceedings of SPIE, the international society for optical engineering, vol. 8475), Iam-Choon Khoo, ed., [Bellingham], SPIE, 2012, 7 pp.

PUBLISHED SCIENTIFIC CONFERENCE CONTRIBUTION

- 1. Andreja Abina, Uroš Puc, David Heath, Uroš Puc, Aleksander Zidanšek, "Spectroscopic THz imaging using organic DSTMS (4-N,N-dimethylamino-4'-N'-methyl-stilbazolium 2,4,6-trimethylbenzesulfonate) crystals", In: Zbornik, 4. študentska konferenca Mednarodne podiplomske šole Jožefa Stefana = 4th Jožef Stefan International Postgraduate School Students Conference, 25. maj 2012, Ljubljana, Slovenija, Dejan Petelin, ed., Aleš Tavčar, ed., Boštjan Kaluža, ed., Ljubljana, Mednarodna podiplomska šola Jožefa Stefana, 2012, pp. 197-203.
- Andreja Abina, Uroš Puc, Anton Jeglič, Pavel Cevc, Aleksander Zidanšek, "Terrestrial and underwater pollution monitoring using high-resolution electromagnetic sensors", In: Conference proceedings, 7 th Conference on Sustainable Development of Energy, Water and Environment Systems, Ohrid, Republic of Macedonia, July 1-7,2012, Marko Ban, ed., [S. l., s. n.], 2012, 10 pp.
- 3. Goran Casar, Andreja Eršte, Sebastjan Glinšek, X. Li, X. Qian, Q. M. Zhang, Vid Bobnar, "Tailoring electrically induced properties by stretching relaxor", In: *Zbornik*, 4. študentska konferenca Mednarodne podiplomske šole Jožefa Stefana = 4th Jožef Stefan International Postgraduate School Students Conference, 25. maj 2012, Ljubljana, Slovenija, Dejan Petelin, ed., Aleš Tavčar, ed., Boštjan Kaluža, ed.,

- Ljubljana, Mednarodna podiplomska šola Jožefa Stefana, 2012, pp. 210-215.
- 4. Martin Dobeic, Štefan Pintarič, Irena Zdovc, Janez Štrancar, "Naše iskustvo pri praktičnoj primeni nanomaterijala za dezinfekciju površina", In: *Zbornik radova*, 23. Savetovanje veterinara Srbije, Zlatibor, 13.-16. septembar 2012, Brana Radenković-Damnjanović, ed., Beograd, Srpsko veterinarsko društvo, 2012, pp. 203-207.
- 5. Andreja Eršte, Vid Bobnar, Xian-Zhong Chen, Cheng-Liang Jia, Qun-Dong Shen, "Terpolymer/copolymer blends on aluminum surface: structural, caloric and dielectric properties", In: *Zbornik*, 4. študentska konferenca Mednarodne podiplomske šole Jožefa Stefana = 4th Jožef Stefan International Postgraduate School Students Conference, 25. maj 2012, Ljubljana, Slovenija, Dejan Petelin, ed., Aleš Tavčar, ed., Boštjan Kaluža, ed., Ljubljana, Mednarodna podiplomska šola Jožefa Stefana, 2012, pp. 216-221.
- 6. Andreja Eršte, Barbara Malič, Brigita Kužnik, Marija Kosec, Vid Bobnar, "Equivalent circuit modeling of core-shell structured ceramic materials", In: Advances and applications in electroceramics II: [MS&T'11, Materials Science & Technology Conference & Exhibition, October 16-20, 2011, Columbus, Ohio, USA], (Ceramic transactions, v. 235), K. M. Nair, ed., Shashank Priya, ed., Hoboken, Wiley, 2012, pp. 23-29.
- 7. Ana Gantar, Nataša Drnovšek, Rok Podlipec, Janez Štrancar, Saša Novak, "Bioactive-glass/collagen composite scaffollds for bone regeneration", In: *Programme & book of abstracts*, 2nd Joint Meeting of the COST action MP1005 NAMABIO, September 4-5, 2012, Vienna, Austria, Vienna, University of Technology, Institute for Mechanics of Materails and Structures, 2012, pp. 23.
- 8. Janez Jelenc, Peter Krajnik, Maja Remškar, "Rastlinska olja z dodanimi nanocevkami MoS² kot učinkovita zelena maziva", In: Zbornik predavanj Posvetovanja o tribologiji, hladilno mazalnih sredstvih in tehnični diagnostiki, Posvetovanje o tribologiji, hladilno mazalnih sredstvih in tehnični diagnostiki = Conference on Tribology, Metal Working Fluids and Technical Diagnostics [tudi] SLOTRIB 2012, Ljubljana, Slovenija, 15. november 2012, Jože Vižintin, ed., Marko Sedlaček, ed., Ljubljana, Slovensko društvo za tribologijo, = Slovenian Society for Tribology, 2012, pp. 47-52.
- 9. Janez Kogovšek, Maja Remškar, Mitjan Kalin, "Vpliv hrapavosti in utekanja jeklenih površin pri mazanju z MoS₂ cevkami", In: Zbornik predavanj Posvetovanja o tribologiji, hladilno mazalnih sredstvih in tehnični diagnostiki, Posvetovanje o tribologiji, hladilno mazalnih sredstvih in tehnični diagnostiki = Conference on Tribology, Metal Working Fluids and Technical Diagnostics [tudi] SLOTRIB 2012, Ljubljana, Slovenija, 15. november 2012, Jože Vižintin, ed., Marko Sedlaček, ed., Ljubljana, Slovensko društvo za tribologijo, = Slovenian Society for Tribology, 2012, pp. 233-246.
- 10. Tilen Koklič, Rok Podlipec, Andrea Orthmann, Marjeta Šentjurc, Janez Štrancar, Reiner Zeisig, "Perifosine containing, transcytosis efficient liposomes have higher content leakage and relative proportion of micelles", In: Proceedings: RBC 2012, Regional Biophysics Conference 2012, Kladovo-Beograd, Serbia, September 03-07, 2012, Joanna Zakrzewska, ed., Miroslav Živić, ed., Beograd, Društvo biiofizičara Srbije, 2012, pp. 48-50.
- 11. Mitja Kolenc, Emil Plesnik, Jurij F. Tasič, Matej Zajc, "Zgoščevanje signalov z močnostnimi dogodki v pametnih omrežjih na osnovi valčne transformacije", In: Zbornik enaindvajsete mednarodne Elektrotehniške in računalniške konference ERK 2012, 17.-19. september 2012, Portorož, Slovenija, (Zbornik ... Elektrotehniške in računalniške konference ERK ...), Baldomir Zajc, ed., Andrej Trost, ed., Ljubljana, IEEE Region 8, Slovenska sekcija IEEE, 2012, zv. A, pp. 109-112.
- 12. Matej Kranjc, Franci Bajd, Igor Serša, O. I. Kwon, Eung Je Woo, Damijan Miklavčič, "Towards detection of electric field distribution during in vivo electroporation by MREIT", In: *IFMBE proceedings*, (IFMBE proceedings, vol. 39), World Congress on Medical Physics and Biological Engineering, May 26-31, 2012, Beijing, China, Mian Long, ed., Berlin, Heidelberg, New York, Springer, cop. 2012, pp. 1049-1052.
- 13. Matej Lipoglavšek, Jelena Gajević, Andrej Likar, Urška Mikac, Primož Pelicon, Toni Petrovič, "Electron screening in metals", In: Proceedings of the XII Symposium on Nuclei in the Cosmos, 5-12 August, 2012, Cairns, Australia, (PoS proceedings of science, vol. 2012, no. 12, 2012), Trieste, Sissa, 2012, vol. 2012, pp. 169-1-169-6, 2012.
- 14. Aleš Mrzel, Adolf Jesih, Andrej Kovič, Srečo D. Škapin, Maja Remškar, Damjan Vengust, "Molybdenum based nanowires and nanotubes by a two-step molybdenum/chalcogenide/halide approach", In: *Proceedings of the ICNS4*, 4th International Conference on Nanostructures, ICNS4, 12-14 March 2012, Kish Island, Iran, Alireza Zaker Moshfegh, ed., Teheran, Sharif University of Technology, 2012, pp. 477-479.

- 15. Igor Muševič, "Samo-organizacija fotonskih kristalov, mikrolaserjev in metamaterialov", In: Optične komunikacije: zbornik: proceedings Strokovni seminar Optične komunikacije, Ljubljana, 1.-3. februar 2012 = Course on Optical Communications, Ljubljana, 1-3 February 2012, Boštjan Batagelj, ed., Jožko Budin, ed., 1. izd., Ljubljana, Založba FE in FRI, 2012, pp. 55-68.
- 16. Nikola Novak, Zdravko Kutnjak, "Basic study of relaxors: materials for high technological devices", In: *Zbornik*, 4. študentska konferenca Mednarodne podiplomske šole Jožefa Stefana = 4th Jožef Stefan International Postgraduate School Students Conference, 25. maj 2012, Ljubljana, Slovenija, Dejan Petelin, ed., Aleš Tavčar, ed., Boštjan Kaluža, ed., Ljubljana, Mednarodna podiplomska šola Jožefa Stefana, 2012, pp.
- 17. Nikola Novak, Zdravko Kutnjak, "Calorimetric study of field-induced ferroelectric transition in $Pb(Mg_{1/3}Nb_{2/3}O_3relaxor$ ferroelectrics", In: ISAF ECAPD PMF 2012, Danvers, IEEE, 2012, pp. 1-4, 2012.
- 18. Ante Odić, Marko Tkalčič, Jurij F. Tasič, Andrej Košir, "Relevant context in a movie recommender system: users' opinion vs. statistical detection", In: Prodeedings of the 4th Workshop on Context-Aware Recommender Systems 2012 in conjunction with the 6th ACM Conference on Recommender Systems (RecSys 2012): Dublin, Ireland, September 9, 2012, (CEUR workshop proceedings, vol. 889), Gediminas Adomavicius, ed., [Aachen], CEUR, cop. 2012, pp. 1-5.
- 19. Emil Plesnik, Olga Malgina, Jurij F. Tasič, Matej Zajc, "ECG baseline drift correction through phase space for simple R-point detection", In: CBMS 2012, The 25th IEEE International Symposium on Computer-Based Medical System, CBMS 2012, June 20-22, Rome, Italy, [Piscataway], Institute of Electrical and Electronics Engineers, = IEEE, cop. 2012, pp. 1-4.
- 20. Rok Podlipec, Tilen Koklič, Janez Štrancar, Marjeta Šentjurc, "Interaction of cancerostatic perifosine with different cell lines", In: Proceedings: RBC 2012, Regional Biophysics Conference 2012, Kladovo-Beograd, Serbia, September 03-07, 2012, Joanna Zakrzewska, ed., Miroslav Živić, ed., Beograd, Društvo bijofizičara Srbije, 2012, pp. 36-
- 21. Uroš Puc, Andreja Abina, Anton Jeglič, Pavel Cevc, Aleksander Zidanšek, "Advanced electromagnetic sensors for sustainable monitoring of industrial processes", In: Proceedings of ECOS 2012, International Conference on Efficiency, Cost, Optimization, Simulation and Environmental Impact of Energy Systems, Perugia, 2012, Perugia, [s. n.], cop. 2012, 12 pp.
- 22. Uroš Puc, Andreja Abina, Anton Jeglič, Pavel Cevc, Aleksander Zidanšek, "Detection of seabed objects using ground penetrating radar and continuous wave electromagnetic iduction sensor", In: ICoURS'12, International Conference on Underwater Remote Sensing, 8-11 October 2012, Brest, France, Isabelle Quidu, ed., Bretagne, ENSTA, = École Nationale Supérieure de Techniques Avancées, 2012, 8 pp.
- 23. Uroš Puc, Andreja Abina, Anton Jeglič, Pavel Cevc, Aleksander Zidanšek, "Underwater electromagnetic remote sensing", In: Zbornik, 4. študentska konferenca Mednarodne podiplomske šole Jožefa Stefana = 4th Jožef Stefan International Postgraduate School Students Conference, 25. maj 2012, Ljubljana, Slovenija, Dejan Petelin, ed., Aleš Tavčar, ed., Boštjan Kaluža, ed., Ljubljana, Mednarodna podiplomska šola Jožefa Stefana, 2012, pp. 294-300.
- 24. Franci Pušavec, Janez Jelenc, Peter Krajnik, Maja Remškar, "Nano hladilno mazalna sredstva in analiza tornih razmer pri obrezovalnih procesih", In: Zbornik predavanj Posvetovanja o tribologiji, hladilno mazalnih sredstvih in tehnični diagnostiki, Posvetovanje o tribologiji, hladilno mazalnih sredstvih in tehnični diagnostiki = Conference on Tribology, Metal Working Fluids and Technical Diagnostics [tudi] SLOTRIB 2012, Ljubljana, Slovenija, 15. november 2012, Jože Vižintin, ed., Marko Sedlaček, ed., Ljubljana, Slovensko društvo za tribologijo, Slovenian Society for Tribology, 2012, pp. 199-210.
- 25. Miha Ravnik, Matjaž Humar, Stane Pajk, Igor Muševič, "Nematic droplets as tuneable optical microresonators", In: Proceedings, 48th International Conference on Microelectronics, Devices and Materials & the Workshop on Ceramic Microsystems, September 19 - September 21, 2012, Otočec, Slovenia, Darko Belavič, ed., Iztok Šorli, ed., Ljubljana, MIDEM - Society for Microelectronics, Electronic Components and Materials, 2012, pp. 315-317.
- 26. Maja Remškar, Janez Jelenc, Srečko Paskvale, Ivan Iskra, "Samomazalni polimerni nanokompozit na osnovi polietilenov oksida-PEO z dodanimi nanocevkami $\mathsf{MoS_2}$ ", In
: Zbornik predavanj Posvetovanja o tribologiji, hladilno mazalnih sredstvih in tehnični diagnostiki, Posvetovanje o tribologiji, hladilno mazalnih sredstvih in tehnični diagnostiki = Conference on Tribology, Metal Working Fluids and Technical Diagnostics [tudi] SLOTRIB 2012, Ljubljana, Slovenija, 15.

- november 2012, Jože Vižintin, ed., Marko Sedlaček, ed., Ljubljana, Slovensko društvo za tribologijo, = Slovenian Society for Tribology, 2012, pp. 193-197
- 27. Brigita Rožič, Sašo Gyergyek, Zdravko Kutnjak, Marko Jagodič, Samo Kralj, Zvonko Jagličić, Vassilios Tzitzios, "Magnetoelectric effect in soft composite materials", In: *ISAF ECAPD PMF 2012*, Danvers, IEEE, 2012, 4 pp.
- 28. Brigita Rožič, Eva Karatairi, George Nounesis, Vassilios Tzitzios, George Cordoyiannis, Samo Kralj, Zdravko Kutnjak, "Impact of surfacefunctionalized CdSe nanoparticles on phase transitions of 8CB and CE8 liquid crystals", In: Proecedings od the 11th European Conference on Liquid Crystals, ECLC 2011, 6-11 February 2011, Maribor, Slovenia, (Molecular crystals and liquid crystals, vol. 553, no. 1, 2012), Robert Repnik, ed., Philadelphia, Taylor and Francis, 2012, vol. 553, no. 1, pp. 161-167, 2012.
- 29. Brigita Rožič, Jurij Koruza, Zdravko Kutnjak, Barbara Malič, Marija Kosec, "Direct measurements of the electrocaloric effect in lead-free K_{0.5}Na_{0.5}NbO₃ - SrTiO₃ ceramics sintered in air", In: *ISAF ECAPD PMF* 2012, Danvers, IEEE, 2012, 4 pp..
- 30. Brigita Rožič, Zdravko Kutnjak, Hana Uršič, Barbara Malič, Janez Holc, Jurij Koruza, Alja Kupec, Marija Kosec, "Electrocaloric thermometry: an experimental method for the direct electrocaloric measurements", In: Proceedings, 48th International Conference on Microelectronics, Devices and Materials & the Workshop on Ceramic Microsystems, September 19 - September 21, 2012, Otočec, Slovenia, Darko Belavič, ed., Iztok Šorli, ed., Ljubljana, MIDEM - Society for Microelectronics, Electronic Components and Materials, 2012, pp. 339-343.
- 31. Mitja Rupreht, Vladimir Jevtič, Igor Serša, Matjaž Vogrin, Marko Jevšek, "DWI and DCEI in monitoring of the tibial tunnel healing after anterior cruciate ligament reconstruction with intraoperatively administered platelet-rich plasma gel", In: ESMRMB 2012, [Vienna], European Society for Magnetic Resonance in Medicine and Biology, 2012-
- 32. Mitja Rupreht, Matjaž Vogrin, Marko Jevšek, Igor Serša, Vladimir Jevtič, 'The use of diffusion weighted and dynamic contrast enhanced MRI for quantitative evaluation of the tibial tunnel after anterior cruciate ligament reconstruction with intraoperatively administered plateletrich plasma gel", In: EPOS™ Electronic Presentation Online System: ESR European Society of Radiology, [Vienna], European Society of Radiology, cop. 2012-, pp. 1-10.
- 33. Margareta Srebotnjak Borsellino, Andreja Abina, Uroš Puc, Ivo Šlaus, Aleksander Zidanšek, "Human resources, innovation and sustainable development", In: Conference proceedings, 7 th Conference on Sustainable Development of Energy, Water and Environment Systems, Ohrid, Republic of Macedonia, July 1-7,2012, Marko Ban, ed., [S. l., s. n.], 2012, 10 pp.
- 34. Drago Strle, Bogdan Štefane, Igor Muševič, "Design of smart sensing system for vapour trace detection of explosives", In: Smart systems integration, 6th International Conference & Exhibition on Integration Issues of Miniaturized Systems - MEMS, NEMS, ICs and Electronic Components, Zurich, Switzerland, 21-22 March 2012, T. Gessner, ed., Berlin, Offenbach, VDE Verlag, cop. 2012, pp. 1-8.
- 35. Drago Strle, Bogdan Štefane, Igor Muševič, "Detecting vapor traces of explosives using a self-assembled mono layer on a surface-modified MEMS capacitor and CMOS electronics", In: IEEE-NEMS 2012, 7th IEEE International Conference on Nano/Micro Engineered and Molecular Systems, Kyoto, Japan, 5-8 March 2012, [Piscataway], Institute of Electrical and Electronics Engineers, = IEEE, cop. 2012, pp. 86-89.
- 36. Drago Strle, Janez Trontelj, Bogdan Štefane, Igor Muševič, "Sensor system for vapor trace detection of explosives", In: IEEE SENSORS 2012 proceedings, IEEE SENSORS 2012, October 28-31, 2012, Taipei, Taiwan, Piscataway, Institute of Electrical and Electronics Engineers, = IEEE, cop. 2012, pp. 80-83.
- 37. Marko Tkalčič, Ante Odić, Andrej Košir, Jurij F. Tasič, "Automatic detection of emotion", In: Zbornik 15. mednarodne multikonference Informacijska družba - IS 2012, 8.-12. oktober 2012, Ljubljana, Slovenia: zvezek A: volume A, (Informacijska družba), Marko Bohanec, ed., Matjaž Gams, ed., Dunja Mladenić, ed., Marko Grobelnik, ed., Marjan Heričko, ed., Urban Kordeš, ed., Maja Smrdu, ed., Olga Markič, ed., Zvezdan Pirtošek, ed., Jadran Lenarčič, ed., Leon Žlajpah, ed., Andrei Gams, ed., Vladislav Rajkovič, ed., Tanja Urbančič, ed., Mojca Bernik, ed., Ljubljana, Institut Jožef Stefan, 2012, pp. 310-313.
- 38. Marko Tkalčič, Ante Odić, Andrej Košir, Jurij F. Tasič, "Exploiting implicit affective labeling for image recommendations", In: SMC 2012, 2012 IEEE International Conference on Systems, Man, and Cybernetics, October 14-17, 2012, Seoul, Korea, [Piscataway], Institute of Electrical and Electronics Engineers, = IEEE, cop. 2012, pp. 3303-3308.



- 39. Hana Uršič, Gregor Trefalt, Janez Holc, Brigita Rožič, Zdravko Kutnjak, Marina Santo-Zarnik, Marija Kosec, "Multifunctional piezoelectric and electrocaloric self-standing thick films", In: Proceedings, 48th International Conference on Microelectronics, Devices and Materials & theWorkshop on Ceramic Microsystems, September 19 September 21, 2012, Otočec, Slovenia, Darko Belavič, ed., Iztok Šorli, ed., Ljubljana, MIDEM Society for Microelectronics, Electronic Components and Materials, 2012, pp. 321-325.
- 40. Janez Zaletelj, Jurij F. Tasič, Robert Rijavec, "Uporaba video senzorjev in video analize pri spremljanju pretoka prometa in ljudi v pametnih mestih", In: *Pametna mesta: zbornik referatov*, (VITEL), Osemindvajseta delavnica o telekomunikacijah, 14. in 15. november 2012, Brdo pri Kranju, Nikolaj Simič, ed., Ljubljana, Elektrotehniška zveza Slovenije, 2012, f. 95-100.

INDEPENDENT SCIENTIFIC COMPONENT PART OR A CHAPTER IN A MONOGRAPH

- Špela Irman, Miha Škarabot, Igor Muševič, Borut Božič, "Protein interactions on phospholipid bilayer, studied by AFM under physiological conditions", In: *Atomic Force Microscopy*, Christopher L. Frewin, ed., Rijeka, InTech, 2012, pp. 123-152.
- Maja Remškar, "Inorganic nanotubes beyond cylindrical matter", In: *Comprehensive nanoscience and technology*, David L. Adrews, ed., Gregory D. Scholes, ed., Gary Phillip Wiederrecht, ed., London, Elsevier, cop. 2011, zv. 1, pp. 315-333.
- 3. Marko Tkalčič, Jurij F. Tasič, Andrej Košir, "The need for affective metadata in content-based recommender systems for images", In: *Multimedia information extraction: advances in video, audio, and imagery analysis for search, data mining, surveillance, and authoring,* Mark T. Maybury, ed., Los Alamitos, IEEE Computer Society, Hoboken, Wiley, cop. 2012, pp. 305-319.

REVIEWED SECONDARY AND PRIMARY SCHOOL TEXTBOOK OR OTHER TEXTBOOK

1. Milan Ambrožič, Gorazd Planinšič, Erik Karič, Samo Kralj, Mitja Slavinec, Aleksander Zidanšek, *Fizika, narava, življenje, Učbenik za pouk fizike v 8. razredu devetletne osnovne šole*, (Raziskovalec 8), 1. izd., Ljubljana, DZS, 2000.

PATENT APPLICATION

 Janez Pirš, Matej Bažec, Silvija Pirš, Bojan Marin, Bernarda Urankar, Dušan Ponikvar, Variable contrast, wide viewing angle LCD lightswitching filter, US2012002121 (A1), United States Patent and Trademark Office. 5.1.2012.

PATENT

 Igor Muševič, Matjaž Humar, Spherical liquid crystal laser, SI23567 (A), Urad RS za intelektualno lastnino, 31.5.2012.

MENTORING

- Matej Bobnar, Anisotropic physical properties of icosahedral and decagonal quasicrystals and their periodic approximants: doctoral dissertation, Ljubljana, 2012 (mentor Janez Dolinšek).
- Simon Čopar, Topology and geometry of defects in confined nematics: doctoral dissertation, Ljubljana, 2012 (mentor Slobodan Žumer).
- Brina Črnko, Geometry of selected soft matter systems: spherical foams and nematic colloids: doctoral dissertation, Ljubljana, 2012 (mentor Slobodan Žumer).
- 4. Sebastjan Glinšek, *Processing-dependent broadband dielectric properties of KTaO*₃*ceramic films and KTa*_{0,6} $Nb_{0,4}O_3$ *films:* doctoral dissertation, Ljubljana, 2012 (mentor Marija Kosec; co-mentor Zdravko Kutnjak).
- 5. Anton Gradišek, *NMR studies of hydrogen dynamics in complex metallic systems:* doctoral dissertation, Ljubljana, 2012 (mentor Tomaž Apih).
- Matjaž Humar, Liquid-crystal microdroplets as optical microresonators and lasers: doctoral dissertation, Ljubljana, 2012 (mentor Igor Muševič).
- Ivan Iskra, : doctoral dissertation, Ljubljana, 2012 (mentor Dejan Križaj; co-mentor Maja Remškar).
- 8. Andreja Jelen, *Development of printing inks with addition of nanomaterials*: doctoral dissertation, Ljubljana, 2012 (mentor Janez Dolinšek; co-mentor Vilibald Bukošek).
- Srečko Paskvale, Carbon-based protective coatings deposited by physical vapour deposition processes: doctoral dissertation, Ljubljana, 2012 (mentor Janez Dolinšek; co-mentor Peter Panjan).
- Tomaž Požrl, : doctoral dissertation, Ljubljana, 2012 (mentor Jurij F. Tasič).
- 11. Robert Repnik, : doctoral dissertation, Maribor, 2012 (mentor Ivan Gerlič; co-mentor Samo Kralj).
- Brigita Rožič, Giant energy-conversion effects in soft and solid advanced materials: doctoral dissertation, Ljubljana, 2012 (mentor Zdravko Kutnjak).
- Mitja Rupreht, : doctoral dissertation, Maribor, 2012 (mentor Vladimir Jevtič; co-mentor Igor Serša).
- Uroš Rozina, Adaptive filtering of VEP and ERG signals in LabView: master's thesis, Ljubljana, 2012 (mentor Marko Topič; co-mentor Dušan Ponikvar).
- Polonca Stopar, Evaluation of pH dependent rhodamine type fluorescent compounds: master's thesis, Ljubljana, 2012 (mentor Janez Mravljak; co-mentor Stane Pajk).